

# EGYPTIAN ACADEMIC JOURNAL OF BIOLOGICAL SCIENCES ENTOMOLOGY



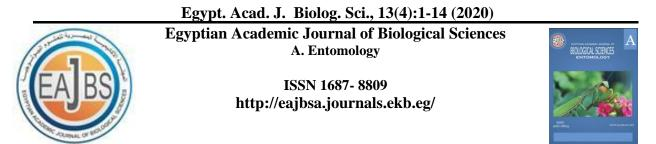
ISSN 1687-8809

WWW.EAJBS.EG.NET

A

Vol. 13 No. 4 (2020)

Citation: Egypt. Acad. J. Biolog. Sci. (A. Entomology) Vol. 13(4) pp: 1-14(2020)



Biodiversity and Population Dynamics of Natural Enemies in the Western Desert Agro-Ecosystem, Egypt

Wael, E.A. El-Sheikh<sup>1</sup>\*, Ahmed, H. El-Kenway<sup>2</sup>, and Mustafa, M. Soliman<sup>3</sup>

1- Department of Plant Protection, Faculty of Agriculture, Beni-Suef University, Egypt, Beni Suef 62511, Egypt.

2-Biological Control Department, Plant Protection Research Institute, Agricultural Research Center, Egypt.

3- Department of Entomology, Faculty of Science, Cairo University, Giza, P. O. 12613,

Egypt.

Email: wael.elzaher@agr.bsu.edu.eg

# ARTICLE INFO

Article History Received:25/6/2020 Accepted:3/10/2020

*Keywords*: El-Farafra Oasis, Field crops, Biodiversity, Population dynamics, Natural enemies.

# ABSTRACT

Extension of the newly reclaimed areas for agriculture in Egypt has obviously affected the microclimate of the insect pests, which seriously threatens the cultivated field crops. Besides, the role of the major natural enemies must be carefully understood. Therefore, a field study was conducted in El-Farafra Oasis, Western Desert, Egypt to assess biodiversity and population dynamics of major natural enemies found associated with three field crops (faba bean, cotton, and alfalfa) by sweep-net and beat and shake sampling. The species diversity of natural enemies included 27 species, 23 genera, 14 families belonging to six orders and the total abundance of these species was 5098 individuals sampled during 2018 and 2019. The most common insect order was Coleoptera (composing 42.2% of the total abundance) followed by Hymenoptera (28.1%) and Neuroptera (17.8%), whereas the smallest number of individuals found in Odonata (2.1%). Similar population dynamics of natural enemies in the three crop fields were observed during the two seasons, and most species showed a positive correlation with temperature and negative correlation with relative humidity. The values of species diversity, richness, and evenness indices were higher in the alfalfa field (2.529, 2.623, and 0.846, respectively).

# **INTRODUCTION**

The reclamation of desert land in Egypt has increased recently to satisfy the needs of a growing human population. Increasing agricultural activities may have negative results such as biodiversity loss, expand soil disintegration, pollution (Kleijn, *et al.* 2006). The direct impact of variations in agricultural cultivation is pest control with reduced chemical use (El-Sheikh, 2019). Biological control agents like predators, parasitoids, and pathogens play an important role in limiting damages from native and exotic pests (Straub, *et al.* 2008). Therefore, biological pest control could be a key system that is necessary for sustainable crop production (Bianchi, *et al.* 2006). Therefore, biological pest control could be a key system that is necessary for sustainable crop production (Losey and Vaughan, 2006).

Citation: Egypt. Acad. J. Biolog. Sci. (A. Entomology) Vol. 13(4) pp: 1-14(2020)

Several endeavors are made to value biological pest control as a system service. In most studies, a spread of services from diversity is estimated, with biological control being only one of those. Studies of this sort usually build very broad and challenging assumptions (Waage, 2007). The last decade has seen an incredible increase during this earlier neglected field of biological control (Waage and Reathead, 1988). In distinction, in natural ecosystems, conservation of overall biodiversity is targeted no matter its functions. Indicators of biodiversity are also used for agroecosystem monitoring to evaluate the health of the ecosystem.

Therefore, in agricultural ecosystems, the indications of biodiversity embrace allnatural enemies within the scheme. To maximize the services from biodiversity, species richness ought to be the maximum amount of importance as species abundance (Duelli and Obrist, 2003). The presence of insect pests, global climate change, absence of natural enemies, and the use of pesticides is a serious drawback facing farmers in a new land (El-Husseini, *et al.* 2018). In brief, agriculture includes a tall level of reliance on the complete extends of biological system administrations. It evaluated a noteworthy sum of the world's wild biodiversity found in or around agricultural landscapes. In Egypt, El-Farafra Oasis, the study area, is located at the Western Desert of Egypt within the borders of the New Valley Governorate. El-Farafra is characterized by many types of cultivated crops; mainly cereals, dates, faba bean, alfalfa, cotton, vegetables, and wild plants. All these crops are subject to attack by several insect pest species, causing different levels of damages (Afazal, *et al.* 2003). Surveys conducted by Mabrouk, *et al.* (2017) in Dakhla Oasis, New Valley Governorate, Egypt recorded the presence of many beneficial insects associated with the pests. The results included 46 species belonging to 33 families and 9 orders.

For the first time, a comprehensive study was conducted on the biodiversity of population dynamics of beneficial insects associated with field crops under desert ecosystems in Egypt. Due to the increase in newly reclaimed areas and climate change, the emergence of previously non-existent insect pests seriously threatens field crops, causing economic losses to farmers, and the absence or inefficiency of natural enemies has helped some of these pests reach critical economic limits. In order to preserve the desert environment, the role of natural enemies in the desert ecosystem must be understood, their presence encouraged and their role strengthened to reduce insect pests. It is necessary to know more about the existing natural enemies associated with the major pests in the development of integrated control programs. As a result of our interest in sustainable agricultural development in the desert, especially the Farafra Oasis, our attention has been devoted to addressing this issue because of its scientific and economic importance to farmers' problems.

# MATERIALS AND METHODS

# **Study Area:**

El-Farafra Oasis, the study area, is located in the Western Desert of Egypt within the borders of New Valley Governorate. Is one hundred seventy kilometers aloof from Al-Bahariya Oasis, 627 kilometers apart from Cairo, and 370 kilometers to the South West of Marsa Matruh. El-Farafra is characterized by many types of cultivated crops and wild plants. Cultivated crops include mainly cereals, dates, faba bean, alfalfa, cotton, and vegetables. The wild plants include desert plants that grow at the edge of the cultivated lands and weeds that grow in cultivated areas. They contribute to compose the particular landscape of the oasis. Desert climatic factors this region is characterized by high temperature in the summer, where the average temperatures are between 25-50 °C and temperatures decrease dramatically during the winter where the temperatures range between 2-25 °C. The rains in El-Farafra

Oasis are non-existent, and the average relative humidity is 35-65% per year (El-Sheikh 2019; Gadallah et al. 2015)

### Sampling:

The present study was conducted at the village of Al-Liwa Subaih, El-Farafra Oasis, New Valley Governorate, Egypt, during two successive seasons for 2017/18-2018/19. Three main field crops were chosen; cotton (Gossypium hirsutum L) (represented summer crops) crop is grown from May 16 - September 13 and from May 15 - September 11 in 2018 and 2019 respectively, faba bean (Vicia faba L.) represents winter agriculture (November 10 -April 22 and 15 November to April 25), and alfalfa (Medicage sativa L.) as a continuous crop grows all over the year (Muammar). These crops are considered major crops and are cultivated in large areas. The survey was conducted in four 4 sites for each crop, with a total of 12 sites/year during the two seasons of study and the area of the site was one Fadden each. Once plants are grown (about 20 days old), a random survey of the predators and parasitoid species was performed at regular intervals (about 14 days) throughout the entire season. Regular conventional agricultural practices were normally performed in all plots. The following sampling methods were used:

#### A. Shaking and Beating Vegetation:

The shaking and beating vegetation sampling method was carried out by placing paper or plastic sheets under the shaken and beaten plants. Fifty plants were chosen randomly and wholly inspected in an axial pattern at regular distances (about 5 m). The dislodged arthropods were collected quickly before escaping. The count was timed to sunrise (about 6:30 am), when arthropods still settled in the plants' canopy. The insects were collected by an aspirator, or into a tray containing a killing solution such as chloroform (Wade, et al 2006).

#### **B.** Sweeping Net:

Sweep netting has important advantages, including low equipment cost and potentially large yield of specimens per unit (Mccravy and Kenneth, 2018). Once plant stalks became more rigid, this technique was applied in both seasons, respectively until harvesting. Fifty double sweep-net strokes were randomly axially taken 14 days intervals. Collected samples were emptied in a labeled collecting glass jars and transferred to the laboratory for examination and identification.

#### **C. Specimens Identification:**

Adult and immature stages of the predatory and parasitoid species were killed by chloroform, counted, sorted, bagged, and stored at 10°C. Specimens were then deposited at the insect classification Department, Faculty of Agriculture, Beni-Suef University, Egypt and identified using the proper keys (Shoukry, 1980 & Zalat, et al., 1992 & Hosny, 2002 & Aufy, 2005 & El-Azab, 2007 & Gadallah, et al., 2010 & Abd-Rabou, 2011& Abu Alsood, 2014 & Bedewy, 2015).

# **Biodiversity Measures:**

Patterns of insect diversity were assessed, using the Shannon index (H) (Shannon and Weaver, 1949) of species diversity, the Margalef richness index (DM) (Margalef, 1958), and the Pielou evenness index (J) (Pielou, 1966). All indices were computed, using the PAST program version 3.10 (Hammer, et al., 2001) and were described as:

$$H = -\sum_{i=1}^{S} Pi \ln Pi \quad DM = \frac{S-1}{\ln N} \quad J = \frac{H}{\ln S}$$

Where: Pi = ni/N is the observed relative abundance of the species, ni is the number of individuals of a species I, N is the size of the entire community, and S is the total number of species.

#### **Meteorological Data:**

Temperature and relative humidity averages data were obtained from the

meteorological station of the Central Climate Laboratory, Agriculture Research Center for the two years

# Data Analysis:

A student t-test was used for significant differences in average monthly temperatures and relative humidity between the years 2018 and 2019. Correlation analyses between species numbers in all fields were detected, using Spearman's rank correlation (Press, *et al.* 1992). All statistical analyses were conducted by IBM SPSS Statistics Version 22 (IBM Corp. Armonk, NY, USA).

# RESULTS

It seems that this is the first report of the survey of predatory and parasitoid species, collected from a faba bean, alfalfa, and cotton fields at El-Farafra Oasis, Egypt, using the sweeping net and shaking & beating. A total of 5098 individuals belonging to 27 species to 23 genera, 14 families, and 6 orders were obtained during 2018 and 2019 (Table 1). Coleopteran species were the highest order (composing 42.2% of the total number), followed by hymenopterans (28.1%) and neuropterans (17.8%) whereas the lowest number of individuals was found in order Odonata (2.1%). Within order Hymenoptera, the richest family was Ichneumonidae, with 11 species, followed by Aphelinidae, Eumenidae, Pompilidae, and Scoliidae, with one species each. Order Diptera was represented by Tachinidae and Syrphidae with one species each. Tachinidae was the most abundant family, representing (67.2% of the total surveyed) Dipterans (Table 1). Order Coleoptera was represented by 3 species. Neuroptera and Mantodea were represented by only one family (Chrysopidae and Empusidae, respectively). Of the 3 families representing order Odonata, Libellulidae was the most dominant, composing (66.7%) of the total order number.

Among the surveyed species, the most abundant ones were: *Coccinella septempunctata* L. (Coleoptera: Coccinellidae) (composing 19.7% of the total species density), *Chrysoperla carnea* (Steph.) (Neuroptera: Chrysopidae) (17.8%), *Aphelinus* sp. (Hymenoptera: Aphelinidae) (16.2%), and *C. undecimpunctata* L. (Coleoptera: Coccinellidae) (12.0%). These 4 species were collected from all the study fields (Table 1). The highest number of beneficial species was sampled from the alfalfa (20 species), followed by cotton (13 species) and faba bean (9 species).

The most abundant host species, found on the cultivated crops, are shown in Table (1). The majority of these species belong to the order Lepidoptera followed by Hemiptera and then Coleoptera. Population dynamics of the predators and parasitoids, in the 3 crop fields (cotton, faba bean, and alfalfa), through the growing seasons of 2018 and 2019 were presented in Figs. (1, 2, and 3).

Similar population trends were observed during the 2 seasons of the study. The total number of *Aphelinus* sp., *C. undecimpunctata*, and *C. carnea* counted in the cotton field throughout the second season 2019 (137, 52, and 137 individuals, respectively), exceeded that recorded in the first season 2018 (96, 36, and 105 individuals, respectively). The total number of *Exorista larvarum* (L.), (Diptera: Tachinidae) and *Hemianax ephippiger* (Burm.) (Odonata: Aeshnidae) counted in the same field throughout the first season 2018 (22 and 14 individuals, respectively) exceeded that recorded in the subsequent season (8 and 9 individuals, respectively). In faba bean and alfalfa fields, total species recorded throughout the second year (2019) exceeded that of the first year (2018). Nevertheless, the total number of *Aphelinus* sp. population (Hymenoptera) collected form the alfalfa field was higher in 2018. In the cotton field, the density of all species exhibited uni-model seasonal patterns with one peak in mid-summer (July) (Fig. 1).

Spearman's rank correlation analysis showed significant positive relationships between the number of all species in the cotton field and temperature (r = 0.480-0.821, N = 18, P = 0.04-0.0001). Nevertheless, this analysis showed no correlation between temperature and number of *E. larvarum* and *H. ephippiger* (r = -0.066, N = 18, P = 0.796; r = 0.383, N = 18, P = 0.116, respectively). In contrast, significant inverse correlation was obtained between relative humidity and number of *C. carnea* and *H. ephippiger* (r = -0.636, N = 18, P = 0.005; r = -0.657, N = 18, P = 0.003, respectively). In the faba bean field, coleopteran populations showed uni-model seasonal patterns with one peak in spring. However, *Paederus alfierii* Koch (Coleoptera: Staphylinidae) exhibited a bi-model distribution with 2 peaks of adult number: winter (January) and spring (March).

Populations of Diptera, Neuroptera, Mantodea, and Odonata showed bi-modal seasonal patterns, with one peak in late autumn or early winter (December or January) and the second one in spring (April). Aphelinus sp. population peaked in late winter (February) (Fig. 2). Similar to the cotton field, analyses using Spearman's rank correlation revealed positive relationships between insect number in the faba bean field and temperature and inverse relationships between the number and relative humidity. But the correlation was only significant in case of temperature with C. septempunctata, C. undecimpunctata, and Blepharopsis mendica (Fabr.) (Mantodea: Empusidae) (P < 0.05) and in case of relative humidity with Aphelinus sp., C. septempunctata, C. undecimpunctata, B. mendica, and Crocothemis erythraea (Brullé) (Odonata: Libellulidae) (P < 0.05). In the fall and spring, relatively high numbers of hymenopteran populations were recorded in the alfalfa field and were disappeared or greatly decreased in winter and summer. But the populations of Aphelinus sp. and Sinophorus xanthostomus (Grav.), (Hymenoptera: Ichneumonidae) were observed during spring and almost disappeared during the other seasons. In contrast, Dichrogaster aestivalis (Grav) (Hymenoptera: Ichneumonidae) population was collected only during the fall.

The highest populations of Diptera, Coleoptera, Neuroptera, Mantodea, and Odonata were recorded in spring and summer, while the lowest densities of these orders were recorded in autumn and winter (Fig. 3). The correlation was significantly positive between temperature and populations of *Diplazon laetatorius* (Fabr.) (Hymenoptera: Ichneumonidae), *E. larvarum, C. septempunctata, C. undecimpunctata, P. alfierii, C. carnea, B. mendica, and C. erythraea* and was significantly negative between temperature and populations of *Barylypa pallida* (Grav.), (Hymenoptera: Ichneumonidae) and *D. aestivalis.* In contrast, the correlation showed significant invers relationships between relative humidity and populations of *Aphelinus* sp., *D. laetatorius, S. xanthostomus, E. larvarum, C. undecimpunctata, P. alfierii, C. carnea, B. mendica, and C. erythraea* and showed significantly positive relationships between relative humidity and populations of *Aphelinus* sp., *D. laetatorius, S. xanthostomus, E. larvarum, C. undecimpunctata, P. alfierii, C. carnea, B. mendica, and C. erythraea* and showed significantly positive relationships between relative humidity and populations of *Laetatorius* and *L. aestivalis.* (Holmg.) (Hymenoptera: Ichneumonidae) and *D. aestivalis.* (Holmg.) (Hymenoptera: Ichneumonidae) and *D. aestivalis.* 

**Table 1.** Diversity and abundance of Natural Enemies collected from each of the three cropsin El-Farafra Oasis during 2017-2018 and 2018-2019

Species	*Host species	Crop								
		Cotto	n	Faba bean		Alfalfa		Total (%)	Order	
		2018	2019	2018	2019	2018	2019			
Aphelinidae										
Aphelinus sp.	a, b	96	137	72	102	213	206	826 (16.2)	1	
Eumenidae									1	
Polistes gallicus (L.)	u	13	15	0	0	0	0	28 (0.54)		
Ichneumonidae									1	
Anomalon cruentatum										
(Geoffroy)	h, i	0	0	0	0	36	45	81 (1.5)		
Anomalon venustulum (Tosqu.)	u	0	0	0	0	19	37	56 (1.1)		
Baryhypa amabilis (Tosqu.)	f, h	0	0	0	0	36	45	81 (1.5)	1	
Baryhpa pallida (Grav.)	f, į	0	0	0	0	16	19	35 (0.68)	1	
Barylypa rufa (Holmg.)	g	0	0	0	0	11	18	29 (0.56)		
Bathyplectes exiguous (Grav.)	n	0	0	0	0	19	41	60 (1.2)	Hymenopters	
Casinaria		^	0	~	0	17	20		28.1%	
trochanterator Aubert	u	0	0	0	0	17	28	45 (0.88)		
Dichrogaster aestivalis (Grav.)	j, m	0	0	0	0	10	23	33 (0.64)	1	
Diplason lastatorius (Fabr.)	p	0	0	0	0	23	41	64 (1.3)		
Pimpla wilchristi FSG	1	0	0	0	0	10	26	36 (0.70)		
Sinophorus	e		<u>^</u>				- 21	22 (2 (2)		
xanthostomus (Grav.)	f,g,i,k	0	0	0	0	11	21	32 (0.62)		
Pompilidae										
Agenioideus melas (Klug)	u	8	5	0	0	0	0	13 (0.25)		
Scoliidae										
Dielis collaris Fabr.	f.g.i	4	10	0	0	0	0	14 (0.27)		
Tachinidae	-200-									
Exorista larvarum (L.)	i	22	8	8	9	50	75	172 (3.4)	Diptera	
Syrphidae			v	l •	-	50	12	112 (311)	5.0%	
Eupeodes corollae Fabr.	a, c	0	0	5	10	24	45	84 (1.6)	0.070	
Coccinellidae	1 a, c	v	v	5	10	24	45	64 (1.0)		
	ahaa	105	118	109	160	211	302	1005 (10.7)		
Coccinella septempunctata L. Coccinella undecimpunctata L.	a,b,c,e a,b,c,d,e	36	52	116	110	148	154	1005 (19.7) 616 (12.0)		
-		33	31	0	0	0	0		Coleoptera	
Seymonus sp.	a,b,c,e	22	1 21	v	U	v	v	64 (1.3)	42.2%	
Staphylinidae		10	10	<u> </u>		<u> </u>	^	22 /0 /23		
Anotylus nitidulus (Grav.)	u	10	12	0	0	0	0	22 (0.43)		
Paederus alfierii Koch	u	99	83	8	19	112	125	446 (8.7)		
Chrysopidae									Neuroptera	
Chrysoperla carnea (Steph.)	q	105	137	109	142	195	220	908 (17.8)	17.8%	
Empusidae									Mantodea	
Blepharopsis mendica (Fabr.)	r	0	0	40	45	48	89	222 (4.3)	4.3%	
<u>Aeshnidae</u>										
Hemianax ephippiger (Burm.)	r	14	11	0	0	0	0	25 (0.49)		
Libellulidae	-	-	-	-	-	-			Odonata	
Crocothemis erythraea (Brullé)	r	0	0	10	16	29	29	84 (1.6)	2.1%	
Coenagrionidae									1	
Ischnura senegalensis Rambur	r	9	8	0	0	0	0	17 (0.33)		
	1.2									

<sup>a</sup>Total abundance of pest natural enemies at each crop.\* **a:** Aphis gossypii Glover, **b:** Myzus persicae Sulzer, **c:** *Aphis craccivora* Koch, **d:** *Aphis fabae* Scopoli (Hemiptera: Aphididae), **e:** *Bemisia tabaci* (Gennadius) (Hemiptera: Aleyrodidae), **f:** *Spodoptera exigua* (Hübner), **g:** *Spodoptera littoralis* Boisduval,, **h:** *Helicoverpa armigera* (Hübner), **i:** *Agrotis ipsilon* (Hufnagel) (Lepidoptera: Noctuidae), **j:** *Coleophora hemerobiella* Scopoli (Lepidoptera: Coleophoridae), **k:** *Pieris rapae* (L.) (Lepidoptera: Pieridae), **l:** *Depressaria pastinacella* (Duponchel) (Lepidoptera: Depressariidae), **m:** *Blastophaga spiniperda* (L.), **n:** *Hypera nigrirostis* (Fabricius) (Coleoptera: Curculionidae), **o:** *Thrips tabaci* Lindeman (Thysanoptera: Thripidae), **p:** A large number of insect hosts belonging to the Order Hemiptera and Thysanoptera, **r:** feeding on variety of small arthropods (mainly insects), **s:** feed primarily on invertebrates and small vertebrates, t: **u:** Unknown, \*(Kamal, 1951; Ehrmann, 1992; Yu *et al.*, 2012; Gadallah *et al.*, 2015).

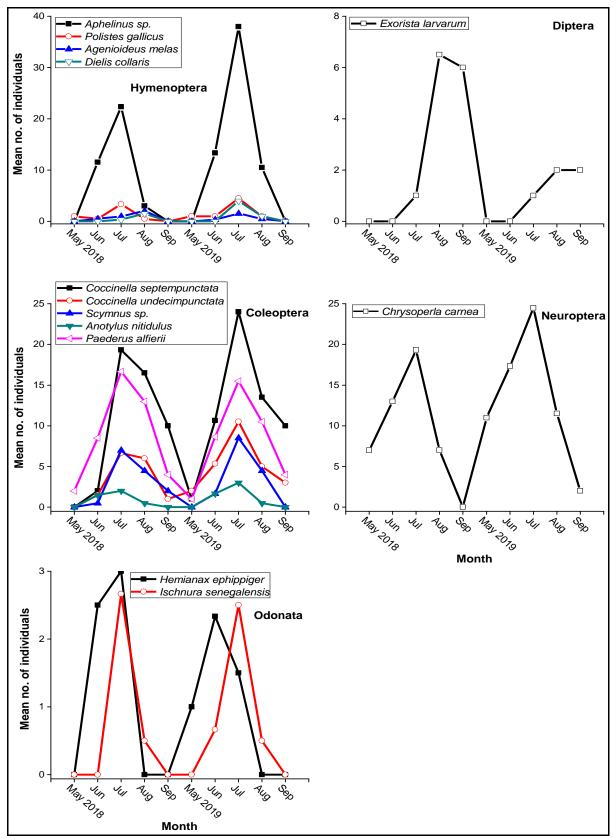
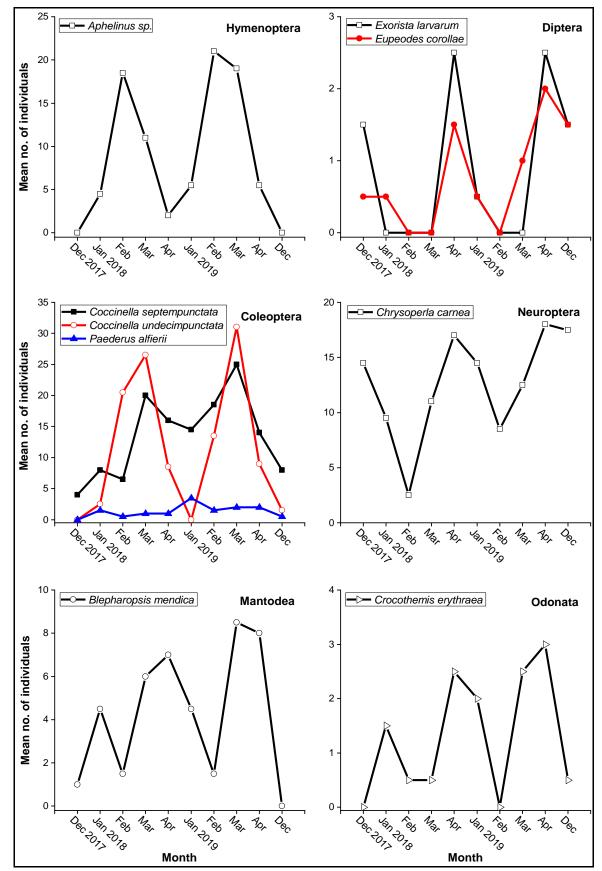
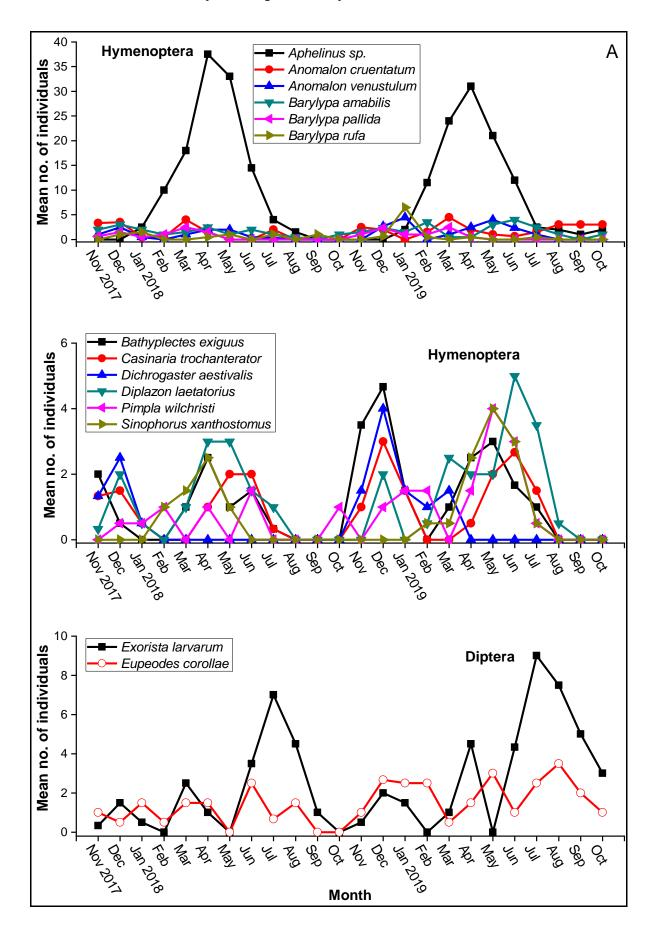
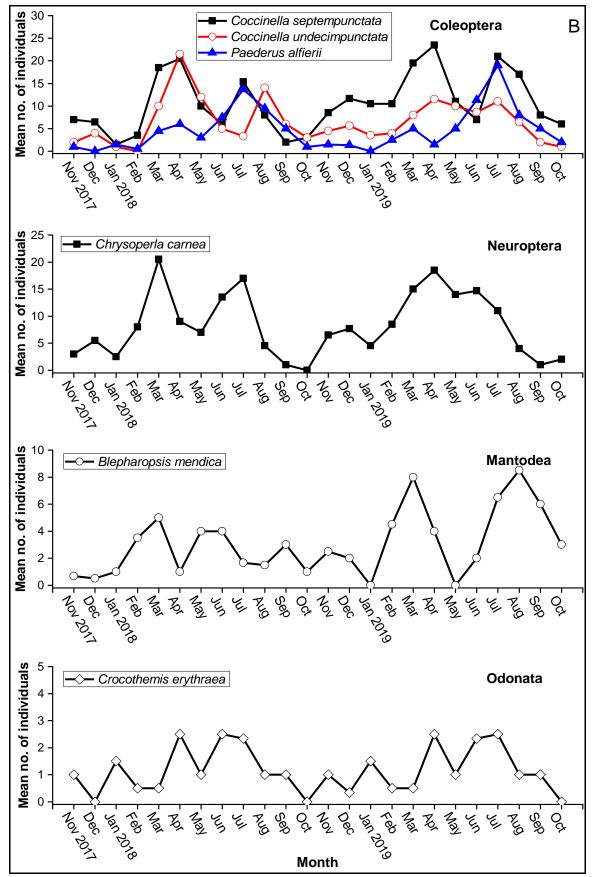


Fig. 1. Seasonal abundance of the most dominant parasitoid and predator species from cotton field in El-Farafra Oasis during 2017-2018 and 2018-2019



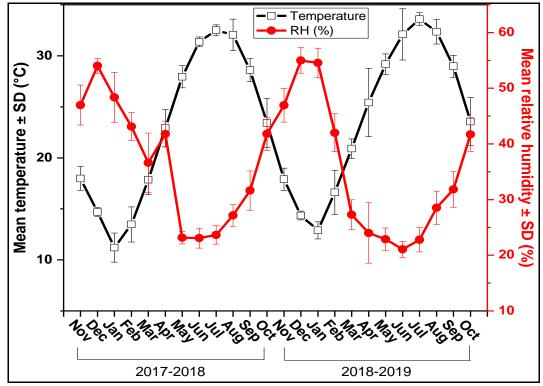
**Fig. 2**. Seasonal abundance of the most dominant parasitoid and predator species collected from Faba bean field in El-Farafra Oasis during 2017-2018 and 2018-2019.





**Fig. 3**. Seasonal abundance of the most dominant natural enemies of insect pests collected from an alfalfa field in El-Farafra Oasis during 2017-2018 and 2018-2019; (A) Hymenoptera, Diptera; (B) Coleoptera, Neuroptera, Mantodea, Odonata.

Fig. 4, shows meteorological data recorded at El-Farafra Oasis show that the mean monthly temperatures ranged from 11.2 to 32.5 °C in 2018 and from 12.9 to 33.6 °C in 2019, with mean temperatures records above 25 °C from May to September. The monthly average of relative humidity ranged from 23 to 55% in 2018 and from 21 to 54.5% in 2019. However, the differences were only significant for temperatures in March (t = -3.493, df = 6, P = 0.013) and for relative humidity in April (t = 6.012, df = 6, P = 0.001). Table 2 shows the species richness, diversity, and evenness calculated for natural enemies during 2018 and 2019 in cotton, faba bean, and alfalfa fields. The values of Margalef index were higher in the alfalfa field (2.623) followed by cotton (1.881) and faba bean fields (1.271). The Shannon diversity index confirms these results, where the highest value (2.529) was recorded at the alfalfa field and the lowest value (1.799) was reported at the faba bean field. Similarly, the highest value of the evenness index was recorded at the alfalfa field, but the lowest value was detected for the cotton field. This result highlights that little is known about the natural enemies' species in El-Farafra Oasis and no accurate information is published. Moreover, this sequence of experiments is very useful knowledge to highlight and provide a direct assessment of the seasonal importance of different predators and parasitoid species attacking insect pests at El-Farafra Oasis.



**Fig. 4**. Seasonal fluctuations in the mean monthly temperature and relative humidity in El-Farafra Oasis during 2017-2018 and 2018-2019

**Table 2.** Diversity parameters of parasitoids and predators in each of the three crops during two successive seasons (2018 and 2019)

	Cotton field			Fa	ba bean fi	ield	Alfalfa field		
Diversity index	2018	2019	Average	2018	2019	Averag e	2018	2019	Average
Shannon index	2.133	2.054	2.089	1.778	1.820	1.799	2.472	2.587	2.529
Margalef index	1.90	1.863	1.881	1.297	1.246	1.271	2.668	2.578	2.623
Pielou index	0.831	0.800	0.815	0.809	0.828	0.818	0.825	0.867	0.846

#### DISCUSSION

According to our results, the populations of natural enemies, that would ultimately suppress the increasing numbers of pests, should be conserved by avoiding insecticide application. Moreover, this sequence of experiments is very useful knowledge to highlight and provide a direct assessment of the seasonal importance of different natural enemy groups attacking insect pests in El-Farafra Oasis. A similar pattern of results was obtained by El-Husseini, *et al.* (2018) who reported that many predatory species exist in cotton fields, where they play an important role against most of the pests attacking this crop. El-Ghiet, *et al.* (2014) studied the distribution and fluctuation of *C. carnea* and *C. septempunctata* in Baharyia and El-Farafra Oases.

In accordance with our observation, these species were collected in high numbers from alfalfa and peaked in spring. However, they showed a different seasonal pattern in fall and summer. In an earlier study carried out by Gadallah, *et al.* (2015) in the same areas (Baharyia and El-Farafra Oases), a faunal work of ichneumonid parasitoid in alfalfa fields, showed 6 of the parasitoid species mentioned in the present study (*Anomalon venustulum* (Tosqu.), *B. pallida, Bathyplectes exiguous* (Grav.), *Casinaria trochanterator* Aubert, *D. aestivalis, Pimpla wilchristi* FSG). Simmons and Abd-Rabou, (2007) conducted a survey of parasitoid and predatory species associated with the Whitefly, *Bemisia tabaci* (Genn.) (Hemiptera: Aleyrodidae) in 10 common cultivated crops in Egypt. They have reported that, among 5 predators, *C. septempunctata* was the most abundant one. Diversity and the seasonal number of terrestrial insects were monitored in Saluga and Ghazal protectorate, Aswan (Abdel-wahab, *et al.* 2019). The results of this study showed that Hymenoptera and Coleoptera were the most abundant orders.

Our findings coincide to some extent with the results of these studies. A similar conclusion was reached by Tawfik, *et al.* (1976) in a survey of the insect fauna of alfalfa crop carried out at Giza, Egypt, 35 species of parasitoids, and predators were recorded. Our results were broadly in line with Kolaib, *et al.* (1980) who recorded the parasitoids, *Barlypa* spp., and *Strobliomyia aegyptia* (Vill) (Diptera: Tachinidae) and two unidentified tachinids on the cotton leafworm in alfalfa fields at Alexandria.

#### CONCLUSION

According to our results, this article survey for the first time the most abundant of natural enemies associated with cotton, faba bean, and alfalfa in El-Farafra Oasis. The total abundance of these species was 5098 individuals sampled during 2018 and 2019, included 27 species, 23 genera, 14 families belonging to six orders. The highest number of beneficial species was sampled from the alfalfa field (20 species) followed by the cotton field (13species) and faba bean field (nine species). The most common beneficial species were Coccinella septempunctata, Chrysoperla carnea, Aphelinus sp, and Coccinella undecimpunctata .it is necessary to know more about the existing natural enemies associated with the major pests in the economic crops representing the agroecosystems in Egypt and to benefit from them in the development of integrated control programs. Thus, our future work will untangle how management strategies influence the composition and functional roles of native natural enemies in El-Farafra Oasis agroecosystems.

#### **REFERENCES**

Abdel-wahab, H., Abdel-kader, A., and Yousef, R. (2019): Species Diversity and Seasonal Population Dynamics of Terrestrial Insects in Saluga and Ghazal Protected Area, Aswan, Egypt. *The International Journal of Environmental Sciences*, 18(1), 117-123.

Abd-Rabou, S. M. (2011): An annotated list of species of the family Aphelinidae in Egypt with a key to the genera (Hymenoptera: Chalcidoidea). Acta Phytopathologica et

Entomologica Hungarica, 46(2):297–309

- Abu Alsood, M. I. (2014): Survey and taxonomy of family Scoliidae (Hymenoptera) in Egypt. M.Sc. Thesis, Al Azhar University, Egypt
- Afazal, M.; Asif, M. and Bashir, M. H. (2003): Effect of different insecticides on some predators of insect pests of cotton. *Pakistan Entomologist*, 25(2), 165-168
- Aufy, M. S. (2005): Survey and taxonomic studies on some species of family Pompilidae (Hymenoptera) in Egypt. M.Sc. Thesis, Al Azhar University, Egypt.
- Bedewy, M. (2015): Taxonomic study on the family Coccinellidae (Coleoptera) from Egypt. M.Sc. Thesis, Al Azhar University, Egypt.
- Bianchi, F. J.; Booij, C. J. and Tscharntke, T. (2006): Sustainable pest regulation in agricultural landscapes: a review on landscape composition, biodiversity, and natural pest control. *Proceedings of Royal Society B. Biological Sciences*, 22:1715–1727 DOI: 10.1098/rspb.2006.3530
- Duelli, P. and Obrist, M. K. (2003): Biodiversity indicators: the choice of values and measures. Agriculture, ecosystems & environment, 98 (1-3), 87-98
- El-Azab, S. A. (2007): Taxonomical and ecological studies on Family Ichneumonidae (Order: Hymenoptera) in Egypt. PhD. thesis, Ain Shams University, Egypt
- El-Ghiet, U. M. A.; Edmardash, Y. A. E. and Gadallah, N. S. (2014): Braconidae diversity (Hymenoptera: Ichneumonoidea) in alfalfa fields, Medicago sativa L. of some Western Desert Oases, *Journal of Crop Protection*, 3(4), 543-556
- El-Husseini, M. M.; El-Heneidy, A. H. and Awadallah, K. T. (2018): Natural enemies associated with some economic pests in Egyptian agro-ecosystems. *Egyptian Journal of Biological Pest Control*, 28:78 doi: https://doi.org/10.1186/s41938-018-0081-9
- El-Sheikh, W. E. A. (2019): Population Dynamics and Seasonal Development of the Egyptian Alfalfa Weevil, Hypera Brunneipennis (Boh.), (Coleoptera: Curculionidae) In El-Farafra Oasis, New Valley Governorate, Egypt. *Journal of Plant Protection and Pathology, Mansoura University*, 10 (6): 311 - 316, 2019. https://jppp.journals.ekb.eg/ article\_48297.html
- Gadallah, N. S.; Ahmed, R. S.; El-Heneidy, A. H. and Mahmoud, S. M. (2010): Ichneumonidae from the Suez Canal region Egypt (Hymenoptera, Ichneumonoidea). *Linzer biologische Beiträge*, 42(2): 1293–1310
- Gadallah, N. S.; El-Ghiet, U. A.; Edmardash, Y. A. and Peris-Felipo, F. J. (2015): Ichneumonidae Latreille, 1802 (Hymenoptera) Diversity in Alfalfa Fields (Medicago sativa L.), From Two Egyptian Western Desert Oases. *Egyptian Journal of Biological Pest Control*, 25(2), 471
- Hammer, o.; Harper, D. A. and Ryan, P. D. (2001): PAST: Paleontological statistics software package for education and data analysis. *Palaeontologia electronica*, 4(1), 9
- Hosny, M. T. T. (2002): Systematics of Family Staphylinidae in Egypt. PhD. Thesis, Ain Shams University
- Kleijn, D.; Baquero, R. A.; Clough, Y. Diaz, M. D.; Esteban, J.; Fernández, F. and Knop, E. (2006): Mixed biodiversity benefits of agri-environment schemes in five European countries. *Ecology letters*, 9(3), 243-254
- Kolaib, M. O., Hegazyi, E. M., and El-Fattah, M. A. (1980): Parasitoids of the Egyptian cotton leafworm in Menoufia Governorate, Egypt. Zeitschrift für Angewandte Entomologie, 89(1-5), 193-198
- Losey, J. E. and Vaughan, M. (2006): The economic value of ecological services provided by insects. *Bioscience*, 56(4), 311-323
- Mabrouk, M.; Abdel, M. and Mahbob, M. (2017): Survey of the Most Common Insect Species on Some Foraging Crops of Honeybees in Dakhla Oasis, New Valley Governorate, Egypt. *Journal of Ecology of Health & Environment*, 5, No. 1, 35-40

Margalef, R. (1958): Information theory in biology. General Systems Yearbook, 3, 36-71

- Mccravy, K. W. (2018): A review of sampling and monitoring methods for beneficial arthropods in agroecosystems. *Insects*, 9(4), 170
- Pielou, E.C. (1966): The measurement of diversity in different types of biological collections. Journal of theoretical biology, 13, 131-144
- Press, W. H.; Teukolsky, S.A.; Vetterling, W.T.and Flannery, B.P. (1992): Numerical Recipes in C. Cambridge University Press.
- Shannon, C. E. and Weaver, W. (1949): The Mathematical Theory of Communication, by CEShannon (and Recent Contributions to the Mathematical Theory of Communication),W. Weaver. University of Illinois Press
- Shoukry, I. (1980): taxonomic and ecological studies on the species of Order Odonata from Egypt. MSc. Thesis, Ain Shams University
- Simmons, A. M., and Abd-Rabou, S. (2007): Survey of natural enemies of the sweetpotato whitefly (Hemiptera: Aleyrodidae) in ten vegetable crops in Egypt. *Journal of Agricultural and Urban Entomology*, 24(3), 137-145
- Straub, C. S.; Finke, D. L. and Snyder, W. E. (2008): Are the conservation of natural enemy biodiversity and biological control compatible goals. *Biological control*, 45(2), 225-237
- Tawfik, M. F. S.; El-Sherif, S.I. and El-Heneidy, A. H. (1976): Insect fauna of Egyptian alfalfa fields in the Giza Region. *Bulletin Entomological Society of Egypt*, 60:171–178
- Waage, J. K. (2007): The sustainable management of biodiversity for biological control in food and agriculture: status and needs. Commission on genetic resources for food and agriculture, FAO –Rome –Italy
- Waage, J. K. and Greathead, D. J. (1988): Biological control: challenges and opportunities. Philosophical Transactions of the Royal Society of London. *Biological Sciences*, 318(1189), 111-128
- Wade, M. R.; Scholz, B. C.; Lloyd, R. J.; Cleary, A. J.; Franzmann, B. A. and Zalucki, M. P. (2006): Temporal variation in arthropod sampling effectiveness: the case for using the beat sheet method in cotton. *Entomologia Experimentalis ET Applicata*, (2), 139-153
- Zalat, S.; Abo Ghalia, A.; Gilbert, F. and Shaumar, N. (1992): Taxonomic studies of the Egyptian Eumenidae (Hymenoptera). *Bulletin of Entomological Society of Egypt*, 70: 99–127

#### **ARABIC SUMMARY**

التنوع البيولوجي وديناميكية التعداد للأعداء الحيوبة في النظام البيئي الزراعي الصحراوي بالصحراء الغربية – مصر

وائل الظاهر عبدالحفيظ الشيخ - احمد حامد سعيد القناوي - مصطفي محمود سليمان 1- قسم وقاية النبات – كلية الزراعة – جامعة بني سويف 2- قسم المكافحة البيولوجية - معهد بحوث وقاية النبات-مركز البحوث الزراعية 3- قسم الحشرات - كلية العلوم - جامعة القاهرة

نظرًا لزيادة التوسع في المناطق المستصلحة حديثًا للزراعة في مصر قد أثر ذلك على المناخ المحلي للآفات الحشرية ، مما يهدد بشكل كبير المحاصيل الحقلية المزروعة. إلى جانب ذلك ، يجب فهم دور الأعداء الطبيعيين الرئيسيين بعناية. لذلك ، تم إجراء دراسة ميدانية في واحة الفرافرة ، لتقييم التنوع البيولوجي وديناميكية التعداد للأعداء الحريوية. الحيوية التي تم العثور عليها في ثلاث محاصيل حقلية (الفول البلدي والقطن والبرسيم الحجازي) و لقد استخدام طرق مختلفة لرعد (القول البلدي والقطن والبرسيم الحجازي) و لقد استخدام طرق مختلفة لرصد (200 مليها في ثلاث محاصيل حقلية (الفول البلدي والقطن والبرسيم الحجازي) و لقد استخدام طرق مختلفة لرصد (200 مليها في ثلاث محاصيل حقلية (الفول البلدي والقطن والبرسيم الحجازي) و لقد استخدام طرق مختلفة لرصد (200 مليها في ثلاث محاصيل حقلية (الفول البلدي والقطن والبرسيم الحجازي) و لقد استخدام طرق مختلفة لرصد (200 مليها في ثلاث محاصيل حقلية (الفول البلدي والقطن والبرسيم الحجازي) و لقد استخدام طرق مختلفة لرصد (200 مليها في ثلاث محاصيل حقلية والفول البلدي والقطن والبرسيم الحجازي) و لقد استخدام طرق معائلة تنتمي إلى ستة رتب ، وبلغت الوفرة العددية لهذه الأنواع 2098 فردًا خلال عامي الدراسة 2018 و 2019. ومن خلال ديناميكية التعداد كانت رتبة Coleopter الأنواع 4098 فردًا خلال عامي الدراسة 2018 و 2019. ومن خلال ديناميكية التعداد كانت رتبة Hymenoptera في عدد الأفراد رتبة 42.0 كن يوليا الموسمين ، رتبة معامول الموسمين المورت معظم الأنواع الروبواع 2019. ولفراد رتبة colonati بنسبة (2018 ورائيما ملي بلال ديناميكية التعداد كانت رتبة 2019 الأكثر وفرة بنسبة 2012 من 2013 من 2013. ورائيا مامي الدراسة من معظم الأنواع الربيانية المورية الموسمين المورية معظم الأنواع ارتباطًا اليما مليبًا بالرطوبة النسبية، بينما كان الموسين على معدد الأفراد رتبة colonati بنسبية، ينها معامول ما مامي الموسمين ، ورائه ما من دلال دومؤ مانت رائيما كان وي المورية المورية ورائيما ماري ورائيما كان وي معدم ماليما ورائيما كان وي ورائيم مامي ورازما ورازم 2019 ماليما ورائيما مان حاليما ورائيم ورازما ورازم 2019 ماليما ورازم ورازما ورازم 2019 ماليما ورازم 2019 ماليما ورائيم ورازم 2019 ماليما ورازم ورازم 2010 ماليما ورازم 2019 ماليما ورازم ورازم 2014 ورازم 2014 ماليما