
Provided for non-commercial research and education use. Not for reproduction, distribution or commercial use.



Egyptian Academic Journal of Biological Sciences is the official English language journal of the Egyptian Society for Biological Sciences, Department of Entomology, Faculty of Sciences Ain Shams University. Entomology Journal publishes original research papers and reviews from any entomological discipline or from directly allied fields in ecology, behavioral biology, physiology, biochemistry, development, genetics, systematics, morphology, evolution, control of insects, arachnids, and general entomology. www.eajbs.eg.net

Citation: Egypt. Acad. J. Biolog. Sci. (A. Entomology) Vol. 12(6) pp: 143-154(2019)

Egypt. Acad. J. Biolog. Sci., 12(6):143-154 (2019)



Egyptian Academic Journal of Biological Sciences A. Entomology

> ISSN 1687- 8809 http://eajbsa.journals.ekb.eg/



Population Dynamics of Citrus Leafminer, *Phyllocnistis citrella* Stainton (Lepidoptera: Gracillariidae) and Its Parasitoids on Mandarin Trees in Sharkia Governorate, Egypt.

Gharib A. M., Megahed M. M. M. and Fouad A. F. Ali

Plant Protection Department, Faculty of Agriculture, Al-Azhar University, Cairo, Egypt. Email: <u>megahed1975@gmail.com</u>

ARTICLE INFO

Article History Received:8/12/2019 Accepted:31/12/2019

Keywords:

Phyllocnistis citrella, Population dynamics, Parasitoids, Mandarin

ABSTRACT

The present work was conducted to study the population dynamics of citrus leafminer (CLM) and its associated parasitoids on mandarin trees during two successive years of 2013-14 & 2014-15 all in relation to climatic factors [temperature and relative humidity (R. H.)]. The citrus leafminer larval population had 6 peaks of abundance on mandarin trees in each studied year. The higher population peaks of the pest were noticed during two main periods. The first period was in late May and the second period observed in late August and the middle of September. Generally, springtime is considered the most abundant season for *Phyllocnistis citrella* infestation followed by either summer or autumn seasons. In winter, there is a complete absence of CLM infestation. There is a positive relationship between CLM population abundance and both temperature and R.H.%. The associated parasitoids Semielacher petiolatus (Girault) and Cirrospilus ingenuus (Gahan) had five peaks of abundance during each studied year. The highest parasitism was 42.5% at the beginning of August in 2013-14 and 19.2% in the middle of September in 2014-15. The effect of a combination of parasitoids and climatic factors on CLM population was presented as explained variance (E.V.) which was 36.9 % in the first and 34.7% in the second studied year.

INTRODUCTION

Citrus involve a great number of species and attack by many diseases and insect pests that are harmful to citrus production. Citrus leafminer (CLM), *Phyllocnistis citrella* Stainton (Lepidoptera: Gracillariidae), is the most important pest attacks citrus and other species of Rutaceae family and some related ornamental plants. (Heppner, 1993 and Abbas *et al.*, 2013). During the early summer of 1994, citrus trees in El-Sharkia and Ismailia Governorates were severely infested by CLM (Abdel-Aziz, 1995 and Eid, 1998). From that time the insect spreads rapidly throughout the citrus growing area in Egypt.

The citrus leafminer is an important pest because the larvae cause serious damage to the citrus leaves. Larval feeding affects plant photosynthesis as the larva consumed between 1 and 7 cm². The edge of the leaves curls upward, followed by chlorosis and later by necrotic spots. Larvae enter the leaf through mine or tunnels and start feeding. These mines may occur in stems or fruits. Nursery trees and newly planted citrus trees suffer a reduction in growth as a result of heavy leafminer infestation (Knapp *et al.*, 1995). CLM larvae just eat a little layer of the spongy parenchyma tissue forming a wound which facilitates the spread of citrus

canker caused by bacteria *Xanthomonas axonopodis* pv. *Citri*, as the most important citrus diseases (Heppner, 1993; and Stelinski *et al.*, 2009). The symptoms occur in the form of necroticlesions on the leaves, stems, and fruits. Severe infections may induce defoliation, fruit drop and death of the twigs (Stall& Seymour, 1983 and Schoulties *et al.*, 1987).

For qualitative and quantitative increase of citrus yield, sustainable approaches for CLM management are very much essential. Various control methods have been proposed, these include cultural practices, chemical control, biological control, etc. (Muthaiah *et al.*, 1998; Shivankar *et al.*, 2002) The effect of insecticides in citrus orchards against the CLM is difficult to achieve the maximum CLM larval mortality because several generations of CLM are usually overlapping and the CLM larvae are protected by a cuticular layer of the leaves in the serpentine mine and the pupal stage is also protected by the rolled leaf margins (Raga *et al.*, 2001). Moreover, it is necessary to be aware of the effect of these insecticides on beneficial insects including parasitoids and predators (Besheli, 2007). In this regard, higher costs would involve insecticides multiple applications and the development of resistance to these insecticides should be considered (Yumruktepe *et al.*, 1996).

In spite of the above problems associated with insecticidal control, Michaud and Grant (2003) recommended that insecticides could be applied to protect new flushes of growth when the leaves are most susceptible to CLM damage.

Biological control is generally regarded as the most economically sound and environmentally sustainable management practice for *P. citrella* (Knapp *et al.*, 1995; Hoy and Nguyen, 1997). Several predatory arthropods are known to feed on *P. citrella*, including lacewing larvae, ants, and hunting spiders (Argov and Rossler, 1996, Pomerinke, 1999; Amalin *et al.*, 2001a, b; Xiao *et al.*, 2007), and many of these studies have identified predation as the most important natural mortality factor acting on *P. citrella* in many parts of the world (Chen *et al.*, 1989; Amalin *et al.*, 1996, 2002; Hoy *et al.*, 2007).

The present work was conducted to study population dynamics of CLM during two successive years, 2013-2014 and 2014-2015 in a mandarin orchard located in Sharkia Governorate in relation to CLM associated parasitoids mainly *Semielacher petiolatus* (Girault) and *Cirrospilus ingenuus* (Gahan) as well as climatic factors especially temperature and relative humidity. These studies about the target pest may be important for building-up an efficient integrated management program for this pest in the study area.

MATERIALS AND METHODS

The present work was conducted during two successive years of 2013-14 and 2014-15. All the experiments were conducted after the Ethics Committee of the Faculty of Agriculture, Al - Azhar University, Cairo, approved the protocol of experiments and procedures used in the study.

The population dynamics of citrus leafminer, (CLM), *Phyllocnistis citrella* Stainton and its favorable associated parasitoids [*Semielacher petiolatus* (Girault) and *Cirrospilus ingenuus* (Gahan) (Hymenoptera: Eulophidae)] were investigated in the field.

A mandarin orchard (about 2 feddans, contained 180 trees/ feddan) located in Samy Saad (Manshiet Redwan), Al-Salhia district, Sharkia Governorate was chosen for the present study. It is surrounded by other mandarin orchards. Regular irrigation provided constant growth of the trees which were 5 years old and spaced 5m apart between the rows and 3m within the rows. That orchard did not receive any insecticidal treatments during the last two years. A preliminary experiment was conducted to study the parasitoids of CLM host. Citrus leaves were collected randomly and those contained CLM larvae or pupae were placed into plastic bags and aerated as described by Elekcioglu and Uygun (2006). The bags were kept under laboratory conditions until the emergence of parasitoid adults that were examined and identified according to MAC (Ministry of Agriculture Insect Collection), Plant Protection

Research Institute. Five parasitoids (*Semielacher petiolatus* (Girault), *Cirrospilus ingenuus* (Gahan), *Cirrospilus pictus* (Nees), *Quadrastichus sp.* (Girault) (Hymenoptera: Eulophidae) and *Ageniaspis citricola* (Hymenoptera: Encyrtidae) were identified. Because the first two parasitoids were more abundant, they were selected for the present study.

Weekly samples were taken randomly from 15 citrus trees, all over the studied area. Each sample consisted of 5 twigs (each twig was 15 cm length of new flushes contained 10 leaves) collected randomly from each tree.

The citrus leaves were placed in plastic bags, transported to the laboratory and examined under a microscope to determine the numbers of CLM larval stages and its selected parasitoids (*Semielacher petiolatus* and *Cirrospilus ingenuus*). Thus, each sample represents the average number of CLM larvae and its selected parasitoids/ 50 leaves/ week. The parasitized CLM numbers relative to CLM total population were used to calculate the percentage of parasitism.

Sampling procedures started from 9th of March, 2013 and extended to 28th of February, 2015. The climatic factors such as daily maximum temperature, daily minimum temperature, and R.H. % recorded during the above studied period were obtained from Meteorological Administration, Kobry El – Kobba, Cairo one week earlier from the insect inspection or sampling.

Statistical Analysis:

Simple correlation and partial regression values of the mean number of associated parasitoids, daily maximum and minimum temperatures and daily mean percent relative humidity on the population density of CLM on mandarin trees during 2013 -14 and 2014-15 were undertaken and subjected to statistical analysis SAS Institute (1998).

RESULTS AND DISCUSSION

The study includes the seasonal abundance of Citrus leafminer (CLM), *Phyllocnistis citrella* on mandarin trees during the studied period (from 9th March, 2013 to 28th February 2015) in relation to certain climatic factors (minimum temperature, maximum temperature and % relative humidity), and associated parasitoids (mainly *Semielacher petiolatus* Girault and *Cirrospilus ingenuus* Gahan). Also, the efficacies of four insecticides used for controlling CLM pests were undertaken.

3.1-Population Dynamics of CLM and Its Parasitoids On Mandarin Trees.

The population density of *P. citrella* on mandarin trees during 2013-14 is shown in Table (1) and Figure (1). Results revealed that CLM larval population had 6 peaks of abundance appeared on 13^{th} of April, 18^{th} of May, 20^{th} of July, 24^{th} of August, 14^{th} of September and 12^{th} of October with numbers of 6.7, 21.7, 7.7, 15.7, 10.0 and 8.3 larvae/sample, respectively. However, the larval population declined to zero during the winter months.

The population density of CLM during 2014 - 15 was presented in Table (2) and Fig.ure (2). which revealed that CLM larval population fluctuated with 6 peaks of abundance. These peaks were noticed on 3rd and 24th of May, 19th of July, 23rd of August, 6th, and 27th of September with numbers of 12.3, 25.7, 8.6, 13.2, 10.0 and 17.0 larvae/ sample, respectively. The CLM population was disappeared during the winter months.

For the two studied years, the strong generations of the pest (higher population peaks) were coincided with the availability of new flushes, and therefore they were noticed during two main periods in each studied year. The first period was in late May with a peak of 21.7 larvae/sample in 2013-14 (Table 1) and 25.7 larvae/sample in 2014 – 15 (Table 2). The average registered temperature was about 23°C and 73% R. H.at that period. The second period for the higher CLM population had two minor peaks observed in late August and the middle of September during 2013- 14 with numbers 15.7 and 10.0 larvae/sample (Table 1).

Table 1: Weekly mean numbers of *Phyllocnistis citrella* larvae and its parasitoids per 50leaves in mandarin orchard during 2013-14, in relation to climatic factor
(temperature & relative humidity).

Date	Mean No. of CLM	Mean NO. of parasite	%parasite	Max. Temp. (C°)	Min. Temp. (C°)	R.H. % average	
09/03/2013	0.0	0.0	0.0	20.1	14.3	68.5	
16/03	0.3	0.0	0.0 0.0		15.3	66.9	
23/03	1.3	0.0	0.0	22.7 20.3	14.6	66.4	
30/03	1.6	0.0	0.0	21.9	14.9	70.4	
06/04/2013	2.4	0.0	0.0	22.9	16.9	71.9	
13/04	6.7	0.0	0.0	23.1	16.0	72.3	
20/04	5.0	0.0	0.0	21.6	15.3	72.6	
27/04	1.4	0.3	21.4	20.7	15.9	74.4	
04/05/2013	3.1	0.6	19.4	24.0	20.4	80.9	
11/05	8.3	0.7	8.4	25.6	20.3	89.3	
18/05	21.7	0.3	1.4	25.9	19.4	76.3	
25/05	20.5	0.3	1.5	27.4	22.4	80.9	
01/06/2013	19.0	0.0	0.0	27.7	22.0	71.7	
08/06	3.0	0.0	0.0	27.3	22.6	73.9	
15/06	2.2	0.0	0.0	29.6	23.0	70.6	
22/06	1.7	0.0	0.0	28.9	23.9	77.4	
29/06	3.0	0.7	23.3	29.9	23.5	81.7	
06/07/2013	3.3	0.9	27.3	28.9	24.7	77.4	
13/07	4.7	0.7	14.9	28.7	24.7	78.4	
20/07	7.7	0.3	3.9	29.4	24.6	82.4	
27/07	6.7	2.0	29.9	30.3	24.9	84.1	
03/08/2013	4.0	1.7	42.5	32.0	24.7	80.6	
10/08	9.3	1.7	18.3	30.9	25.7	86.9	
17/08	11.0	0.3	2.7	30.9	25.7	81.4	
24/08	15.7	0.3	1.9	31.1	26.1	84.7	
31/08	3.7	0.7	18.9	30.9	25.3	80.7	
07/09/2013	7.3	0.0	0.0	30.6	23.3	82.6	
14/09	10.0	0.0	7.0	29.6	25.0	77.9	
21/09	7.3	1.0	13.7	29.9	25.0	78.6	
28/09	3.0	0.3	10.0	27.9	23.4	71.7	
05/10/2013	7.7	0.3	3.9	28.0	22.9	70.9	
12/10	8.3	0.3	3.6	25.1	21.6	63.3	
19/10	6.3	0.0	0.0	27.0	21.0	76.0	
26/10	4.3	0.0	0.0	27.0	21.4	67.3	
02/11/2013	3.3	0.0	0.0	25.1	22.0	78.0	
02/11/2013	1.3	0.0	0.0	25.0	20.7	80.9	
16/11	0.3	0.0	0.0	23.0	21.1	83.1	
23/11	1.0	0.0	0.0	24.0	18.0	79.1	
30/11	0.0	0.0	0.0	22.7	18.9	79.1	
07/12/2013	0.0	0.0	0.0	24.5	17.9	77.7	
14/12/	0.0	0.0	0.0	16.1	11.3	81.0	
21/12	0.0	0.0	0.0	16.1	9.1	84.0	
28/12	0.0	0.0	0.0	10.4	9.1 13.3	74.9	
04/01/2014	0.0	0.0	0.0	19.1	13.5	88.1	
	0.0		1	17.0	· · · · ·	89.4	
<u>11/01</u> 18/01	0.0	0.0	0.0	17.4	12.6 14.1	93.6	
	0.0					93.0	
25/01		0.0	0.0	18.9	14.7		
01/02/2014	0.0	0.0	0.0	19.9 17.0	13.1	79.3	
08/02	0.0	0.0	0.0	17.9	13.9	78.6	
15/02	0.0	0.0	0.0	19.0	14.0	82.4	
22/02 01/03/2014	0.0	0.0	0.0	18.9 19.7	14.4 14.6	<u> </u>	

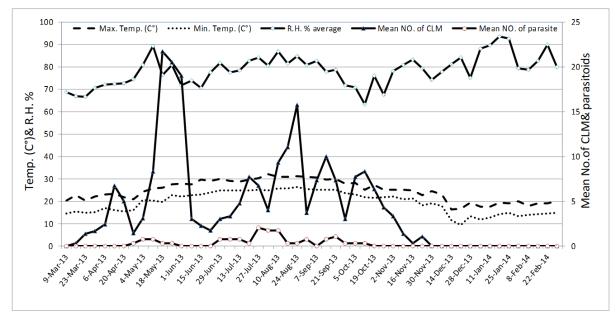


Fig.1: Weekly mean numbers of *Phyllocnistis citrella* larvae and its parasitoids per 50 mandarin leaves in relation to recorded temperature & relative humidity during 2013-14.

During 2014-15 those were noticed in late August and late September with numbers 13.2 and 17.0 larvae/sample (Table 2). The average registered temperature was about 28°C and 76.8% R.H. during that period. This result indicated that there is a positive relationship between CLM population abundance and both temperature and R.H. This piece of the result is in agreement with that obtained previously (Patel *et al.*, 1994; Smith, 1994; Pena *et al.*, 1996; Katole *et al.*, 1997; Batra *et al.*, 1998; Hammad *et al.*, 2000) For example; Patel *et al.* (1994) found that CLM larval population on lime was higher during August – September than any other time.

They mentioned that a minimum temperature of more than 18° C had a positive association with the pest population. Smith (1994) found that CLM heavy infestation occurred during the hot – humid months of May and September. Pena *et al.* (1996) found that the high peaks of CLM population were observed during summer (June – July) and fall (Sept – October). Katole *et al.* (1997) stated that a temperature of 24-26°C favored a CLM population increase. Batra *et al.* (1998) reported that two major peaks of CLM population were observed in April and September which coinciding with citrus new flushes. Hammad *et al.*, (2000) found that CLM population had 6 – 8 peaks on mandarin trees at Sharkia Governorate.

On the contrary, Abdel-Rhman (2005) studied the population dynamics of CLM on mandarin trees in a citrus orchard located in El-Kanater El-Khairia, Qalyubiya Governorate during two successive years of 2000 & 2001. He found that CLM population had 5 peaks only in each year. For both years, the highest population peak was noticed by the end of July. In 2000, the highest peak was with 68 larvae/ 50 leaves when registered mean temperature was 31.6°C and R.H was 59.9%. In 2001, He found that the highest peak was with 64 larvae/ 50 leaves and the average temperature was 27.6°C and R.H was 61.9%. The discrepancy, in obtained results, between Abdel – Rhman study and the present work may be due to the different factors prevailing in the two studies such as climatic factors, age of mandarin trees,etc. Moreover, mandarin showed a considerably lower percentage of CLM infestation (Badawy, 1967; Shevale and Pokharkar, 1992; El-Saadany *et al.*, 2002).

Data of Tables 1&2 are summarized and listed in Table (3) to show the fluctuation in the seasonal abundance of CLM during the studied years. Winter seasons of both 2013-14

and 2014-15 did not show any existence of CLM larvae. Huang *et al.* (1989) cited that water deficiency in leaves was the main mortality factor for winter and early spring CLM generations. However, Deng and Garrido (1999) reported that leaf water content had no significant effect on CLM larval mortality. They added that the low winter temperature and the no existence of new flushes were the key factors for the disappearance of CLM at that season.

Table (3) shows that the descending order of CLM abundance in the remaining seasons is: spring > summer \ge autumn and that was true for the two studied years. Thus, regardless of the year of investigation, springtime is considered the most abundant season for *P. citrella* infestation followed by either summer or autumn seasons. This piece of the result is in accordance with that obtained previously. For example, Aly *et al.* (1999) reported that the high infestation with a maximum density of CLM larvae and mines occurred on summer shoots followed by autumn in Minia, Egypt. Zeb *et al.* (2011) found that the highest infestation of *P. citrella*, in Pakistan, was recorded in September and October. Chhetry *et al.* (2012) stated that, in India, three population peaks were observed for CLM, first in spring flush, the small second peak in July and third peak in September (autumn flush), and the highest CLM infestation level was noticed in spring.

From the above, the most likely reason for the increase and decrease in population was related to both the development of new shoots and an increase in favorable temperatures for the pest's development.

Regarding CLM parasitoids, *Semielacher petiolatus* (Girault) and *Cirrospilus ingenuus* (Gahan) are known to be solitary ecto parasitoids for CLM larvae and pupae. (Rizzo *et al.*, 2006; Argov *et al.*, 2012). They were selected as CLM main parasitoids, in the present work, for two reasons: (1) these parasitoids were more abundant on mandarin leaves as indicated during the preliminary field experiment of the present work. (2) Previous reports showed the importance of these two parasitoids as biological agents for CLM control (Ateyyat, 2002; Garcia – Mari, 2003; Elekcioglu and Uygun, 2006).

The seasonal abundance of CLM parasitoids is shown in Table (1) and Fig (1) for 2013-14 and Table (2) and Fig (2) for 2014-15. Two main periods were confirmed their appearance each year. In 2013-14, they were observed from 27th of April to 25th of May and from 29th of June to 12th of October, with five peaks of their abundance. These peaks were on 11th of May, 6th, and 27th of July, 31st of August, 21st of September with 0.7, 0.9, 2.0, 0.7 and 1.0 parasitoids/sample (Table1).

In 2014-15, these parasitoids were noticed from 10th of May to 7th of June and from 23rd of August to 25th of October, with five peaks of abundance. These peaks were on 10th and 31st of May, 23rd of August, 20th of September, 11th of October with 0.7, 1.0, 0.9, 1.3 and 1.3 parasitoids/ sample (Table 2).

Accordingly, the highest parasitism was 42.5% on the 3^{rd} of August in 2013-14 and 19.2% on 13^{th} of Sept. in 2014-15. These results are in agreement with those obtained previously in which the minimum parasitism occurred in May and it is maximum between August and September (Alkhateeb *et al.*, 1997; Ateyyat, 2002 and Garcia – Mari, 2003). Alkhateeb *et al.* (1997) mentioned that the highest ratio of parasitism on CLM was observed in August up to 73%. Five parasitoids were identified including *Semielacher petiolatus* and *Cirrospilus ingenuus*. Elekcioglu and Uygum (2006) added that these parasitoids play a significant role in reducing CLM population during late summer and autumn flushes. Several authors have reported low to high rates of parasitism due to their different parasitoid species complex of *P. Citrella* (Pena *et al.*, 1996; Diez *et al.*, 2006 and Xiao *et al.*, 2007). In any way, Liotta *et al.* (1996) concluded that the total level of parasitism was not always sufficient to control the population of CLM.

Table 2: Weekly mean numbers of *Phyllocnistis citrella* larvae and its parasitoids per 50leaves in mandarin orchard during 2014-15, in relation to climatic factors
(temperature & relative humidity).

Date	Mean No. of CLM	Mean NO. of parasite	%parasite	Max. Temp. (C°)	Min. Temp. (C°)	R.H. % average	
08/03/2014	0.0	0.0	0.0	21.0	16.3	79.3	
15/03	0.0	0.0	0.0	19.4	14.0	80.4	
22/03	0.0	0.0	0.0	20.4	15.4	80.9	
29/03	0.0	0.0	0.0	21.1	16.4	91.7	
05/04/2014	0.0	0.0	0.0	20.1	15.9	81.6	
12/04	0.3	0.0	0.0	22.7	17.1	87.1	
19/04	3.0	0.0	0.0	24.0	18.1	76.3	
26/04	5.3	0.0	0.0	23.7	19.3	78.4	
03/05/2014	12.3	0.0	0.0	24.6	19.6	73.0	
10/05	5.0	0.7	14.0	28.7	21.4	64.7	
17/05	13.0	0.3	2.3	24.9	20.1	68.1	
24/05	25.7	0.0	0.0	25.0	21.0	70.0	
31/05	16.0	1.0	6.3	27.7	21.7	69.1	
07/06/2014	4.7	0.7	14.9	28.7	22.3	65.6	
14/06	4.0	0.0	0.0	27.4	22.0	73.1	
21/06	3.7	0.0	0.0	28.9	23.4	71.9	
28/06	3.0	0.0	0.0	30.0	23.4	71.5	
05/07/2014	2.7	0.0	0.0	30.0	25.0	75.0	
12/07	1.4	0.0	0.0	30.7	25.0	73.0	
12/07	8.6	0.0	0.0	29.7	25.0	74.0	
		0.0	0.0				
26/07	2.4			30.4	25.1	72.1	
02/08/2014	1.0	0.0	0.0	30.6	25.4	74.3	
09/08	1.7	0.0	0.0	31.0	25.7	70.1	
16/08	5.0	0.0	0.0	31.4	25.7	74.4	
23/08	13.2	0.9	6.8	30.9	26.0	73.6	
30/08	4.3	0.7	16.3	31.7	26.0	78.4	
06/09/2014	10.0	0.3	3.0	30.4	25.6	72.4	
13/09	5.2	1.0	19.2	30.1	25.6	68.6	
20/09	10.3	1.3	12.6	30.0	25.0	70.1	
27/09	17.0	0.3	1.8	31.0	24.9	71.0	
04/10/2014	15.0	1.0	6.7	28.9	23.1	62.3	
11/10	8.3	1.3	15.7	27.7	23.3	68.6	
18/10	5.0	0.7	14.0	27.1	22.1	68.0	
25/10	4.0	0.3	7.5	27.4	20.9	67.0	
01/11/2014	2.3	0.0	0.0	26.6	21.9	69.0	
08/11	0.3	0.0	0.0	24.7	19.6	66.9	
15/11	0.0	0.0	0.0	24.7	19.6	73.4	
22/11	0.3	0.0	0.0	24.1	19.3	71.7	
29/11	0.7	0.0	0.0	20.3	15.3	72.6	
06/12/2014	0.3	0.0	0.0	22.4	16.6	80.6	
13/12	0.3	0.0	0.0	21.4	17.0	72.7	
20/12	0.3	0.0	0.0	20.9	15.3	72.1	
27/12	0.0	0.0	0.0	20.0	14.1	75.4	
03/01/2015	0.0	0.0	0.0	19.4	11.7	64.6	
10/01	0.0	0.0	0.0	15.4	9.4	69.1	
17/01	0.0	0.0	0.0	16.9	10.1	72.1	
24/01	0.0	0.0	0.0	19.9	12.0	77.0	
31/01	0.0	0.0	0.0	18.9	14.4	74.6	
07/02/2015	0.0	0.0	0.0	19.9	13.4	69.4	
14/02	0.0	0.0	0.0	17.6	11.6	65.6	
21/02	0.0	0.0	0.0	16.4	9.3	73.6	
21/02	0.0	0.0	0.0	18.4	12.1	75.0	

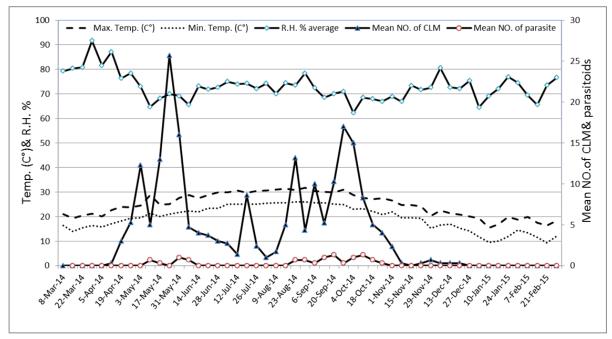


Fig.2: Weekly mean numbers of *Phyllocnistis citrella* larvae and its parasitoids per 50 mandarin leaves in relation to recorded temperature & relative humidity during 2014-15.

Table 3: Seasonal fluctuation of *Phyllocnistis citrella* (No. of larvae /50 leaves) during 2013-14 & 2014-15.

Seasons	2013-14	2014-15			
Spring	7.4 a	6.9 a			
Summer	6.7 ab	4.9 a			
Autumn	3.3 bc	4.8 a			
Mean years	5.8 a	5.5 a			

*Means in each column followed by the same small letter (s) are no significant at P<0.05 according to Duncan's multiple range tests

Table (4) shows the statistical analyses of factors affecting the population density of CLM during the studied years (2013-14 & 2014-15).

Previous studies took in consideration many biotic factors (such as citrus species, plant age, presence of parasitoids and predators) and abiotic factors (such as temperature, relative humidity, vapour pressure, rainfall, direction, bright sunshine hours) that affect the population density of CLM (Patel 2001 and Diez *et al.*, 2006)

In the present study, the effect of maximum and minimum daily temperature, daily mean percent relative humidity and the mean number of associated parasitoids were undertaken to neglect the effect of other climatic factors because the larvae and pupae of CLM are protected in the leaves.

As shown in Table (4) the effect of max. and min. temperatures had significant positive effects on the insect population during both studied years. The "r" values were 0.61, 0.38 and 0.58, 0.37 for the maximum and minimum temperatures in 2013-14 and 2014 -15, respectively.

For the effect of relative humidity, simple correlation showed significant positive effect in 2013-14 (r value = 0.35) and negative effect in 2014-15 (r value = -0.55).

For parasitoid numbers, statistical analysis proved that associated parasitoid numbers significantly had a positive effect in the first year, and had an insignificant positive effect in the 2^{nd} year (Table 4).

The exact relation between the studied factors and CLM population density was determined by estimating the partial regression values. Table (4) shows that all values were insignificant except R.H. % in the 2^{nd} year.

The effect of the combination of all studied factors on CLM population was presented as explained variance (E.V.) which was 36.9% in the first and 34.7% in the 2^{nd} studied year (Table 4). These results are agreement with Abdel-Rhman (2005) and El-Afify *et al.*, (2018).

Table 4: Simple correlation and Partial regression values of one biotic and three abiotic factors on the variability of the population fluctuation of *Phyllocnistis citrella* larvae on mandarin trees during 2013-14 and 2014-15.

Year	Source of variation	Simple correlation		Partial regression		'F' value		E.V.
rear		r	Р	b	Р	f	Р	%
First	Daily max. temp.	0.60672	0.0001	0.68448	0.1765			
year	Daily min. temp.	0.57763	0.0001	-0.04362	0.9265	6.81	0.001	36.85
	Daily mean R.H.%	0.34755	0.0302	0.01336	0.8934			
2013-14	Parasitoids mean no.	0.36698	0.0216	0.52733	0.6155			
Second	Daily max. temp.	0.37602	0.0183	0.02105	0.9816			
year	Daily min. temp.	0.36755	0.0213	0.27552	0.7664	6.19	0.0017	34.68
	Daily mean R.H.%	-0.54767	0.0003	-0.46608	0.0021	0.19	0.0017	34.08
2014-15	Parasitoids mean no.	0.24968	0.1253	-1.42838	0.3716			

In conclusion, the obtained results from studied population dynamic, parasitoids as well as climatic factors of citrus leafminer in mandarin orchard located in Sharkia Governorate can help build up an integrated control program for this insect.

REFERENCES

- Abbas, M.; Saleem, M.; Saleem, H. M.; Hafeez, F.; Hussain, D.; Ghaffar, A.; Farooq, M.; Nadia, S. And Ashraf, M. (2013). Population dynamics of citrus leafminer, *Phyllocnistis citrella* Stainton, and its control on citrus in nursery and orchard in Faisalabad. J. of Agric.Res., 2(6): 183 – 188.
- Abdel- Aziz, S. E. (1995). Biological studies of the citrus leafminer, *Phyllocnistis citrella* Stainton in Egypt. Bull. Ent. Soc. Egypt, 73:97-105.
- Abdel-Rhman, I. E. (2005). Ecological studies on citrus leafminer, *Phyllocnistis citrella* Stainton (Lepidoptera: Gracillariidae). *Ph.D. Thesis*, Fac. of Agric., Al-Azhar Univ., Cairo, Egypt.
- Alkhateeb, N.; Rai, A.; Gazal, K.; Shamseen, F. J. And Kattab, S. (1997). Dynamic study of the citrus leafminer *Phyllocnistis citrella* Stainton including infestation, parasitism and surveyed parasites. Sixth Arab Congress of Plant Protection, October, 27-31.
- Aly, F. K.; Ragab, M. A. And Ahmed, F. F. (1999). Preliminary field studies on citrus leafminer *Phyllocnistis citrella* Stainton infesting Balady mandarin trees in Minia region. J. Agric. Sci. Mansoura Univ., 24(5):2635-2646.
- Amalin, D. M.; Pena, J. E. And Mcsorley, R. (1996). Abundance of spiders in lime groves and their potential role in suppressing the citrus leafminer population. *Proceedings* of an International Conference Managing the Citrus Leafminer, April 23–25, University of Florida, Gainesville, Florida. pp., 72.
- Amalin, D.M.; Reiskind, J.; Pena, J.E. And Mcsorley, R. (2001a). Predatory behavior of three species of sac spiders attacking citrus leafminer. J. of Arach., 29: 72–81.

- Argov, Y. And Rossler, Y. (1996). Introduction, release and recovery of several exotic natural enemies for biological control of the citrus leafminer *Phyllocnistis citrella* in Israel. Phyto parasitica, 24(1):33-38.
- Argov, Y.; Schatz, B. And Gazit, Y. (2012). Reproduction of three eulophid wasps that parasitise larvae of the citrus leafminer. Bio Control Science and Technology, 22(5):539-550.
- Ateyyat, M. A. (2002). Parasitoid complex of citrus leafminer, *Phyllocnistis citrella* on lemon in the Central Jordan Valley. Bio control, 47(1):33-43.
- Badawy, A. (1967). The morphology and biology of *Phyllocnistis citrella* Stainton, a citrus leafminer in Sudan. Bull. Soc. Ent. Egypt, 51:95-103.
- Batra, R. C.; Nandita S.; Arora, P. K. And Sharma, N. (1998). Population studies of *Phyllocnistis citrella* Stainton on some commercial rootstocks of citrus under nursery conditions. Pest Management in Horticultural Ecosystems, 4(2):61-64.
- Besheli, B. A. (2007). Efficacy of *Bacillus thuringiensis* and mineral oil against *Phyllocnistis citrella* stainton (Lepidptera: Gracillariidae). Intern. J.of Agric. and Biol. (Pakistan), 9 (6): 893-896.
- Chen, R. T.; Chen, Y. H. And Huang, M. D. (1989). Biology of green lacewing, *Chrysopa boninenis* and its predation efficiency on citrus leafminer. In: Huang, M.D. (Ed.), Collection on Integrated Management of Citrus Pests in China Acdemic Press, Guangzhu, China (Chinese with English abstract), pp. 96-105.
- Chhetry, M.; Gupta, R.; Tara, J. S. And Pathania, P. C. (2012). Seasonal abundance of citrus leafminer *Phyllocnistis citrella* Stainton (Lepidoptera: Gracillariidae) from Jammu and Kashmir. J. of insect sci., 25 (2): 144-149.
- Deng- Mingxue And Garrido Vivas, A. (1999). On the cold hardiness and sensitivity to water content in tender citrus leaves of citrus leafminer. Acta Phytophylacica Sinica, 26(2):157-161.
- Diez, P. A.; Pena, J. E. And Idalgo, P. F. (2006). Population dynamics of *Phyllocnistis citrella* (Lepidoptera: Gracillariidae) and its parasitoids in Tafi Viejo, Tucuman, Argentina. Florida Entomologist, 89: 327–335.
- Eid, F. M. H. (1998). Studies on leafminers and their natural enemies in Egypt. Ph. D. Thesis, Fac. Agric., Cairo Univ.
- Elekcioglu, N. Z. And Uygun, N. (2006). The parasitoid complex of the citrus leafminer, *Phyllocnistis citrella* Stainton (Lepidoptera: Gracillariidae) in the east Mediterranean region of Turkey and their role in biological control.Turk. J. of Zool., 30(2):155-160.
- El-Afify, A. H.; Shreef, R. M.; Ghanim, N. M. And Hendawy, M. A. (2018). Seasonal activity of the citrus leafminer, Phyllocnistis citrella Stainton in navel orange orchards during autumn season. J.of Agric. and Veter. Sci., *11(1): 16-21*.
- El-Saadany, G. B; Wahed, M. S. A.; Draz, K. A. A.; Sabry, A. D. A. And Shamsan, A. D. A. (2002). Monitoring the changes in the seasonal activity of citrus leafminer *Phyllocnistis citrella* moths in three different agro ecosystems. Egyp. J. of Agric. Res, 80(3):1065-1074.
- Garcia-Mari, F. (2003). Tri-trophic interactions involving Eulophid parasitoids (Hymenoptera, Eulophidae) of the citrus leafminer *Phyllocnistis citrella* Stainton. Bull. OILB/SROP, 26(6):39-51.
- Garcia-Mari, F.; Granda, C.; Zaragoza, S. And Agusti, M. (2002). Impact of *Phyllocnistis citrella* (Lepidoptera: Gracillariidae) on leaf area development and yield of mature citrus trees in the Mediterranean area. J.of Econ. Entomol., 95(5): 966-974.
- Hammad, K. A. A.; Jasmin, E. And Abd El-Megid (2000). Population fluctuations of the citrus leafminer *Phyllocnistis citrella* Stainton (Lepidoptera: Gracillariidae) and its parasitoids on different citrus species in newly reclaimed sandy area at El- Khattara district, Sharkia Governorate, Egypt. Zagazig J. Agric. Res. 27 (4): 1113-1135.

- Heppner, J. B. (1993). Citrus leafminer, *Phyllocnistis citrella*, in Florida (Lepidoptera: Gracillariidae: Phyllocnistinae). Trop. Lepid. 4: 49–64.
- Hoy, M. A. And Nguyen, R. (1997). Classical biological control of the citrus leafminer, *Phyllocnistis citrella* Stainton, (Lepidoptera: Gracillariidae): theory, practice, art animal science. Tropical Lepidoptera, 8 (Suppl. 1), 1–19.
- Hoy, M. A.; Singh. R. And Rogers, M. E. (2007). Citrus leafminer, *Phyllocnists citrella* (Lepidoptera: Gracillariidae) and natural enemy dynamics in central Florida during 2005. Fla. Entomol, 90 (2): 358-369.
- Huang, M. D.; Chang, D. X.; Li, S. X.; Mai, X. H.; Tan, W. C. And Szetu, J. (1989). Studies on annual population dynamics and control strategy of citrus leafminer. In studies on the integrated management of citrus insect pests. Guangzhou, Guangdong, China; Academic Book& Periodical Press,63-75.
- Katole, S. R.; Ughade, R. G.; Ingle, H. V. And Satpute, U. S. (1997). Effect of weather parameters on the incidence of citrus leafminer *Phyllocnistis citrella* Stainton. *PKV* Res.j., 21 (2):252-253.
- Knapp, J. L.; Albrigo, L. G.; Browning, H. W.; Bullock, R. C.; Heppner, J. B.; Hall, D. G.; Hoy, M. A.; Nguyen, R.; Peoa, J. E. And Stansly, P. A., (1995). Citrus Leafminer, *Phyllocnistis citrella* Stainton: Current Status in Florida-1994. Florida Cooperation Extension Series, IFAS. University of Florida, Gainesville, FL. pp. 26.
- Liotta, G.; Peri, E.; Salerno, G.; Cristina, D. Di; Manzella, S. And Di Cristia, D. (1996). Natural enemies of the serpentine leaf miner of citrus. Informatore Agrario, 52(8):123-124.
- Michaud, J. P. And Grant, A. K. (2003). IPM-compatibility of foliar insecticides for citrus: Indices derived from toxicity to beneficial insects from four orders. J. Insect Sci., 3: 1-8.
- Muthaiah, C.; Logiswaran, G. And Azhakiamanavalan, R. S. (1998). Effect of certain insecticides and plant products against leaf miner (*Phyllocnistis citrella*) on sweet orange (*Citrus sinensis*). South Indian Horticulture, 46: 68-70.
- Patel, G. P. (2001). Population dynamics of *P. citrella* on citrus in middle Gujarat. Indian J. of Ento. 63(1):41-48.
- Patel, N. C.; Valand, V. M.; Shekh, A.M.; Patel, J. R. And Aptel, J. R. (1994). Effect of weather factors on activity of citrus leafminer (*Phyllocnistis citrella*) infesting lime (*Citrus aurantifolia*). Indian, J. Agri. Sci., 64 (2): 132-134.
- Pena, J. E.; Duncan, R. And Browning, H. (1996). Seasonal abundance of *Phyllocnistis citrella* Stainton (Lepidoptera: Gracillariidae) and its parasitoids in South Florida citrus. Environ. Entomol., 25(3):698-702.
- Pomerinke, M. A., (1999). Biological Control of Citrus Leafminer, *Phyllocnistis citrella* (Lepidoptera: Gracillariidae) in Southwest Florida. Ph.D. Dissertation, University of Florida, Gainesville, Florida.
- Raga, A.; Sato, M. E.; Souza Filho, M. F. And Siloto, R. C. (2001). Comparison of spray insecticides against citrus leafminer. Arquivos do Instituto Biologico (Sao Paulo), 68(2): 77-82.
- Rizzo, M. C.; Verde, V. I. And Caleca, V. (2006). Role of spontaneous plants as a reservoir of alternative hosts for *Semielacher petiolatus* (Girault) and *Citrostichus phyllocnistoides* (Narayanan) (Hymenoptera, Eulophidae) in citrus groves. Bull. OILB/SROP, 29(6):109-112.

Sas Institute (1998). SAS users guide. Statistics SAS Institute. Cary, N. C.

- Schoulties, C. L.; Civerolo, E. L.; Miller, J. W. And Stall, R. E. (1987). Citrus canker in Florida. Plant Dis., 71: 388-395.
- Shevale, B. S. And Pokharkar, R. N. (1992). Relative susceptibility of citrus rootstocks to citrus leafminer, *Phyllocnistis citrella* Stainton. Indian J. of Entomol., 54(1):54-61.

- Shivankar, V. J.; Shyam Singh; Rao, C. N. And Dhengle, V. N. (2002). Field appraisal of imidacloprid against citrus leafminer, *Phyllocnistis citrella* Stainton. Ind. J. of Citricul., 1: 167-170.
- Smith, E. S. C. (1994). *Citrus leafminer*, Northern territory of Australia Primary industry and Fisheries (Agnate) 593:116-117.
- Stall, R. E. And Seymour, C. P. (1983). Canker, a threat to citrus in the gulf-coast states. Plant Disease, 67:581-585.
- Stelinski, L. L.; Iiichev, A. L. And Gut, L. J. (2009). Efficacy and release rate of reservoir pheromone dispensers for simultaneous mating disruption of Codling moth and oriental fruit moth. Lepidoptera: Tortricidae. J.of Econ. Entomol., 102: 315-323.
- Xiao, Y. F; Qureshi, J.A. And Stansly, P. A. (2007). Contribution of predation and parasitism to mortality of citrus leafminer *Phyllocnistis citrella* Stainton (Lepidoptera: Gracillariidae) populations in Florida. Biolog. Control, 40:396–404.
- Yumruktepe, R.; Aytas, M.; Erkiliç, L.; Yigit, A.; Canhilal, R.; Uygun, N. And Kersting, U. (1996). Chemical control of the citrus leafminer and side effects of effective pesticides on natural enemies in Turkey. In Proceedings, International Meeting: Managing the Citrus Leafminer (pp. 22-25).
- Zeb, Q.; Khan, I.; Inayatullah, M. And Hayat, Y. (2011). Population dynamics of citrus whiteflies, aphids, citrus leafminer and their bio control agents in Khyber pakhtunkhwa. Sarhad J. Agric, 27(3): 451-457.

ARABIC SUMMARY

ديناميكية التعداد لحشرة صانعة أنفاق أوراق الموالح Phyllocnistis citrella (حرشفية الأجنحة:Gracillariidae) وطفيلاتها على أشجار الموالح في محافظة الشرقية، مصر.

أحمد محيي غريب - محمد محمد محمد مجاهد- فؤاد أحمد فهمي على قسم وقاية النبات – كلية الزراعة – جامعة الأزهر – القاهرة – مصر

أجريت هذه الدراسة على حشرة صانعة أنفاق أوراق الموالح Phyllocnistis citrella لدراسة تنبذب تعداد هذه الحشرة على أشجار اليوسفي والطفيليات المرتبطة بها وتأثير العوامل المناخية وخاصة درجة الحرارة والرطوبة النسبية علي تعدادها خلال عامين متتاليين (٢٠١٣- ١٤ و ٢٠١٤-١٥) في محافظة الشرقية.

أظهرت نتائج تُنبذب تعداد حشرة صانعة انفاق أوراق الموالح أن لها ٦ فترات يزداد فيها التعداد.حيث لوحظ أن أكبر تعداد يكون خلال فترتين رئيسيتين، الفترة الأولى في أواخر شهر مايو والفترة الثانية في أواخرشهر أغسطس ومنتصف شهرسبتمبرلكل من عامى الدراسة. عموما، يعتبر فصل الربيع أكثر المواسم إصابة بهذه الحشرة يليه إما فصل الصيف أو الخريف، بينما كان هناك غياب كامل للأصابة بهذه الحشرة خلال فصل الشتاء.

لوحظ أن لهذين الطفيليين ((Girault) Semielacher petiolatus (Girault) و (Cirrospilus ingenuus (Gahan) غمس فترات لزيادة أعدادهما في كل عام من الدراسة. كانت أعلى نسبة تطفل ٤٢,٥٪ في بداية شهر أغسطس عام مع الدراسة. كانت أعلى نسبة تطفل ٤٢,٥٪ في بداية شهر أغسطس عام ١٤-٢٠١٣ و ١٩.٢٪ في منتصف شهر سبتمبر عام ٢٠١٤-١٥. أظهر التحليل الأحصائي أن هناك علاقة إيجابية بين تعداد هذه الحشرة وكل من درجة الحرارة و٪ للرطوبة النسبية وأعداد الطفيليات المصاحبة لهذه الحشرة، كان التأثير التحليل الأحصائي أن هناك علاقة إيجابية بين تعداد هذه الحشرة وكل من درجة الحرارة و٪ للرطوبة النسبية وأعداد الطفيليات المصاحبة لهذه الحشرة، كان التأثير المشترك لهذه العوامل مجتمعة بنسبة ٢٦,٩٪ في العام الأول، ٣٤,٩٪ في العام الثاني من الدراسة.