

Provided for non-commercial research and education use. Not for reproduction, distribution or commercial use.



Egyptian Academic Journal of Biological Sciences is the official English language journal of the Egyptian Society for Biological Sciences, Department of Entomology, Faculty of Sciences Ain Shams University. Entomology Journal publishes original research papers and reviews from any entomological discipline or from directly allied fields in ecology, behavioral biology, physiology, biochemistry, development, genetics, systematics, morphology, evolution, control of insects, arachnids, and general entomology. www.eajbs.eg.net

Citation: Egypt. Acad. J. Biolog. Sci. (A. Entomology) Vol. 10(4)pp: 19-251(2017)

Egypt. Acad. J. Biolog. Sci., 10(4): 19-25 (2017)



Evaluation the efficiency of mixing some oils with entomopathogenic fungus Beauveria bassiana against Aphis craccivora

Samia Monzer Abozeid

Plant Protection Research Institute, Agricultural Research Center, Dokki 12611, Giza, Egypt. Correspondence: Plant Protection Research Institute, Agricultural Research Center, Dokki 12611, Giza, Egypt. E-mail: s monzer@yahoo.com

ARTICLE INFO Article History

Received:29/4/2017 Accepted:1/6/2017

Keywords:

Beauveria bassiana Mycoinsecticide Aphis craccivora orange oil star oil sunflower oil soybean oil

ABSTRACT

The entomopathogenic fungus, *Beauveria bassiana*, is a commonly used mycoinsecticide. Meanwhile, *B. bassiana* is highly susceptible to the damaging effects of solar radiation (specially UV) which in turn reducing its insecticidal efficacy. This report presents initial results from laboratory studies aimed at assessing the potential of oil formulations to enhance efficacy of *B. bassiana* against aphid pests. Four oil formulations are used under investigation in this study; orange, star, sunflower, and soybean oil. Aphid population reduction % were determined 3, 5, 7, and 10 days after treatment using Abbott's formula. The results revealed that oil formulations have significantly enhanced the aphicidal efficacy of *B. bassiana* by about 1.6 folds compared to aqueous preparations. This improvement may be contributed to the increased adhesion of the fungus on the insect's cuticle and homogenous distribution of fungal spores on the leaf surface as well as providing a protecting layer against UV-light.

In conclusion, oil formulations (horticulture /mineral oils) are one of the most promising technologies for enhancing efficacy of the entomopathogenic *B. bassiana* against aphids. mixing orange oil with *B. bassiana* has exerted a considerable mortality percentage against *A. craccivora*.

INTRODUCTION

It is well know that cowpea aphid, *Aphis craccivora*, infest a wide range of crops. It causes serious damage, either by sucking plant juices or indirectly as vectors of viral diseases (Atiri *et al.*, 1984). The honeydew excreted by aphids on the leaves traps dust particles and is a substrate for the development of several species of black fungi. Such damage reduces the normal growth of plants (Takeda *et al.*, 1982). Affect the production of flowers and fruits, consequently reducing quality and quantity of final yield (Tantawy, 1985). *A. craccivora* also prefer to feed on new foliage in the tops of plants, where they may be exposed to ambient environmental conditions that are unfavorable for fungal infection. Aphids also have exceptionally smooth, waxy cuticles, characteristics that tend to promote dry conditions on the cuticle surface (Wraight *et al.*, 2016).

In Egypt, chemical insecticides are commonly used to control aphids.

Citation: Egypt. Acad. J. Biolog. Sci. (A. Entomology) Vol. 10(4)pp: 19-251(2017)

Meanwhile, it is well known that chemical insecticides have a bad impact on the ecosystem as well as on humans and animals health. Resistance development against chemical control is also of increasing concern. As a consequence of these attributes, successful aphid control with microbial control agents, entomopathogenic fungi, may be the most practical for controlling sucking insect pests like aphid because they have a contact mode of action; infecting through the cuticle rather than requiring ingestion (Tanada & Kaya, 1993; Leland & Behle, 2005). *Beauveria bassiana* is a well-known entomopathogenic fungus which considered the important factor of insect population reduction (Hirose *et al.*, 2001).

However, Hafiz *et al.*, 2014 has demonstrated that *B. bassiana* has markedly increased the mortality percentage against aphids. A direct evidence was recently provided that the entomopathogenic is highly susceptible to the damaging effects of solar radiation (Leland & Behle, 2005). Moreover, some of the most important environmental factors reducing mycoinsecticide efficacy are inadequate moisture for infection and sporulation; temperature effects on survival, infection and disease development; and degradation of spores by solar radiation, which may in part be mitigated by formulation (Burges, 1998). Development of efficient formulation and delivery systems associated with oils is one of the most promising technologies for enhancing efficacy of fungal pathogens against aphids. Oil formulations can improve infection at low humidity (Bateman *et al.*, 1993), thermal stress tolerance (McClatchie *et al.*, 1994; Hedgecock *et al.*, 1995; Hong *et al.* 2000; and Leland and Behle 2005), survival under solar radiation (Alves, Bateman, & Leather, 1998), and efficiency of application to large areas with ultra-low volume application (Burges, 1998).

Therefore, this study was designed to address the potential use of oil formulations in improving the insecticidal efficacy of *B. bassiana* against aphid (*A. craccivora*) in vitro. Different oil suspensions namely; orange, mineral oil (star oil), sunflower, and soybean oil were tested.

MATERIALS AND METHODS

Experimental insect

Field collected aphids, *A. craccivora*, were released in cage (75x50x50 cm) containing potted faba bean plant at $25\pm2^{\circ}$ C with a 14 h daily photoperiod. Then, they were used for assessment of bioefficacy of mixing of different oils with *B. bassiana* under laboratory conditions.

Preparation of fungal inocula

B. bassiana conidia were obtained in the form of commercial product, a claybased wettable powder (Bio-Power®, T. Stanes Limited, India). Five formulations were prepared as shown in Table (1). pH of all formulations were measured using a pH meter.

S	Name	Symbol	Formulation
1	B. bassiana	Bb	2gm B. bassiana powder/1000 ml D.W
2	<i>B. bassiana</i> + orange oil	Bb+Org	4ml orange oil (prev Am 6%)+ 2gm B. bassiana /1000 ml D.W
3	<i>B. bassiana</i> + star oil	Bb+Str	4ml mineral oil (star oil 98%)+ 2gm B. bassiana /1000 ml D.W
4	B. bassiana+ sunflower oil	Bb+SunF	4ml sunflower oil+ 0.5ml triton X+ 2gm <i>B. bassiana</i> /1000 ml D.W
5	<i>B. bassiana</i> + soybean oil	Bb+Soy	4ml soybean oil+ 0.5ml triton X+ 2gm B. bassiana /1000 ml D.W

Table 1: Experimental grouping and their formulations

Bioassay protocol

The bioassay protocol was performed with little modification according to (Wraight, Filotas, & Sanderson, 2016). Briefly, bioassay chambers comprised 10 cm diameter Petri dishes with plant leaves. A total fourty-eight dishes with 10 adult aphids each were used in this study. Twenty-four dishes were divided into six groups (4 dishes each). Group I, II, III, IV, V, and VI were sprayed at rate 0.02 μ l suspension/mm2 of leaf surface with water only, Bb, Bb+Org, Bb+Str, Bb+SunF, or Bb+Soy, respectively. The other twenty-four dishes were also divided into six groups treated with water only and same prepared formulations mentioned above but by dipping. Then, all dishes were covered with ventilated lids and incubated at 25 ±2°C and 65% ±5 RH with 14 h daily photoperiod. Aphid mortalities were recorded 3, 5, 7, and 10 days post-treatment.

Statistical analysis

Aphids mortalities were analyzed with corrections for estimated water formulation as control mortalities using Abbott's formula (Abbott, 1925). Analyses of variance (ANOVA) were conducted using the SPSS version 21.0 for windows (SPSS Inc,Chicago, IL) followed by Tukey's HSD test as a post hoc. Significance was considered when P<0.05.

RESULTS AND DISCUSSION

In the current study, various *B. bassiana* oil formulations have been tested in against aphid under laboratory conditions. Our data illustrated in Fig.1 represent the aphicidal efficacy of *B. bassiana* formulations by direct spray method. The percentage of reduction of *A. craccivora* was calculated after 3, 5, 7, and 10 days after treatment. The obtained data revealed that the highest percentage of reduction was noticed after 3 days (30.77%) caused by Bb+Soy and the lowest percentage of reduction was 20.51% caused by Bb.

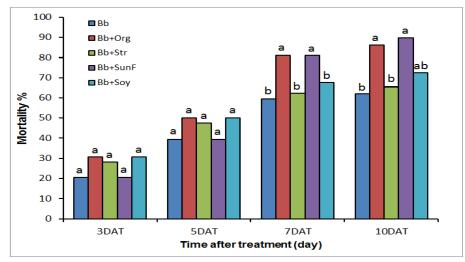


Fig.1: Aphicidal efficacy of different *Beauveria bassiana* formulations by spray method: Aphid mortalities were evaluated 3, 5, 7, and 10 days after treatment (DAT) by spraying with *B. bassiana* formulated in different carriers; water (Bb), orange oil (Bb+Org), star oil (Bb+Str), sunflower oil (Bb+SunF), and soybean oil (Bb+Soy). Mortality data were adjusted for carrier-control mortality using Abbott's correction.

Values at each time-point have same letters are not significantly different. (Tukey's HSD, P < 0.05).

While, after 5 days the highest percentage of reduction was 50.00% caused by Bb+soy and the lowest percentage of reduction was 39.47% caused by Bb. After 7 days, the highest percentage of reduction was 81.08% observed in Bb+Org and Bb+SunF and the lowest percentage of reduction was 59.46% caused by *B. bassiana*. In the same field, Ramanujam *et al.*, 2017 mentioned that *B. bassiana* gave 60% mortality. After 10 days, the highest percentage of reduction was 62.07% caused by Bb.

As shown in Fig.2 represented the aphicidal efficacy of *B. bassiana* formulations by dipping method. The percentage of reduction of *A. craccivora* was calculated after 3, 5, 7, and 10 days after treatment. The obtained data revealed that the highest percentage of reduction was noticed after 3 days (41.03%) caused by Bb+Soy and the lowest percentage of reduction was 50.00% caused by Bb+soy and the lowest percentage of reduction was 39.47% caused by Bb. After 7 days, the highest percentage of reduction was 86.49% observed in Bb+Str and the lowest percentage of reduction was 86.49% observed in Bb+Str and the lowest percentage of reduction was 86.21% caused by Bb+Str and the lowest percentage of reduction was 51.35% caused by Bb+Str and the lowest percentage of reduction was 86.21% caused by Bb+Str and the lowest percentage of reduction was 51.72% caused by *B. bassiana*.

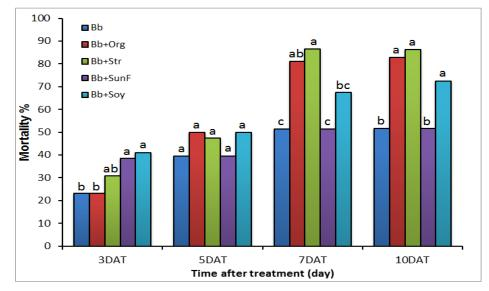


Fig. 2: Aphicidal efficacy of different *Beauveria bassiana* formulations by dipping method: Aphid mortalities were evaluated 3, 5, 7, and 10 days after treatment (DAT) by dipping with *B. bassiana* formulated in different carriers; water (Bb), orange oil (Bb+Org), star oil (Bb+Str), sunflower oil (Bb+SunF), and soybean oil (Bb+Soy). Mortality data were adjusted for carrier-control mortality using Abbott's correction.

Values at each time-point have same letters are not significantly different. (Tukey's HSD, P < 0.05).

All above-mentioned data indicating that oil formulation of *B. bassiana* have increased the mortality rate of aphids than commercial product used. Our results are in complete agreement with the previous studies which demonstrated the improved insecticidal efficacy of different oil formulation from entomopathogenic fungi against some pests (Osborne & Landa, 1992; Malsam *et al.*, 2002; and Wraight *et al.*, 2016).

B. bassiana proved to be effective in the control of aphid. Good control may be achieved by adding oils at low concentrations to the entomopathogen. In several studies, insect control by entomopathogenic fungi could be enhanced by the addition

of oils (Inglis et al. 1996; Fargures et al., 1997; and Wraight et al., 2016). Accumulating studies have explained the reasons regarding the improved efficacy of oil formulations in comparison to commercial product used. Firstly, the combination with oils improves the efficacy of biocontrol agents by promoting adhesion of fungi on the insect's cuticle (David-Henriet, Pye, & Butt, 1998) and by protecting them from both, UV-light and rapid desiccation (Bateman et al., 1994). It acts also by reduction of evaporation which help increasing the probability of spores finding favorable conditions for germination on the insects (Pas et al., 1998). It has been reported that oil formulations enhance efficacy of spores especially at low relative humidity, so entomopathogenic fungi can be used under climatic conditions, which are less suitable for these antagonists (Bateman et al., 1993; Kooyman & Godonou, 1997). Malsam et al., 2002 have concluded that the application of spore suspensions without oil to the leaves resulted in large droplets next to dry areas, accordingly some individuals were not affected. The addition of oil guaranteed a homogenous distribution of spores on the leaf surface. An improved distribution of spores resulted in an enormous increase in efficacy.

Moreover, it is well known that weak alkaline medium is the most favorable environment for fungal growth (Baker & Scher, 1987). In the present study, the pH of *B. bassiana* solution was 8.2 and *B. bassiana* formulation with some tested oils (Bb+Org, Bb+Str, Bb+SunF, and Bb+Soy) were (7.3, 7.3, 7.2, and 7.4, respectively) suggesting that oil formulations have increased the efficacy of *B. bassiana* via enhancing its growth. This finding supported that the data obtained by (Baker & Scher, 1987).

CONCLUSION

The current study demonstrated that using orange, star, sunflower, and soybean oil formulations have improved the insecticidal activity of *B. bassiana* more than commercial product. Based on this data and previous studies, oil formulation is one of the most promising technologies for enhancing efficacy of fungal pathogens against aphids.

ACKNOWLEDGMENTS

We thank Prof. Ahmed Mohsen and Prof. Mohamed Soliman for their thoughtful comments on the manuscript.

REFERENCES

- Abbott, W. S. (1925). A method of computing the effectiveness of an insecticide. *Journal of Economic Entomology*, 18: 265–267.
- Alves, R., Bateman, R., and Leather, S. (1998). Effects of simulated solar radiation on conidial germination of Metarhizium anisopliae in different formulations. *Crop Protection*, 17: 675–679.
- Atiri, G. I., Ekpo, E. J. A. and Thottappilly, G. (1984). The effect of aphid-resistance in cowpea on infestation and development of Aphis craccivora and the transmission of cowpea aphid-borne mosaic virus1. *Annals of Applied Biology*, 104(2): 339–346. https://doi.org/10.1111/j.1744-7348.1984.tb05619.x
- Baker, R., and Scher, F. M. (1987). Enhancing the efficacy of biological control agents, in offprints from Innovative Approaches to Plant Disease Control. *Innovative Approaches to Plant Disease Control (Chet, I., Ed.). John Wiley, Chichester*, 1–17.

- Bateman, R.P., Batt, D., Carey, M., Douro-Kpindou, O.K., Godonou, I., Jenkins, N.E., Kooyman, C., Lomer, C., Ouambama, Z., Paraiso, A., Prior, C. and Shah, P. (1994). Progress with the development of Metarhizium Xavoviride for control of locusts and grasshoppers. *Microbial Control of Pests, 4th European Meeting (Smits, P.H., Ed.), IOBC WPRS Bulletin, 17*: 222–225.
- Bateman, R. P., Carey, M., Moore, D. and Prior, C. (1993). The enhanced infectivity of Metarhizium flavoviride in oil formulations to desert locusts at low humidities. *Annals of Applied Biology*, 122(1): 145–152. https://doi.org/10.1111/j.1744-7348.1993.tb04022.x
- Burges, H. (1998). Formulation of microbial biopesticides. Dordrecht, The Netherlands: Kluwer Academic Publishing.
- David-Henriet, A. I., Pye, B. J., & Butt, T. M. (1998). Formulation and application of the entomopathogenic fungus Metarhizium anisopliae for the control of crucifer pests in Europe, in Insect Pathogens and Insect Parasitic Nematodes. *IOBC WPRS Bulletin*, 21, 89–90.
- Fargures, J., Ouedraogo, A., Goettel, M.S. and Lomer, C. J. (1997). Effects of temperature, humidity and inoculation method on susceptibility of Schistocerca gregaria to Metarhizium Xavoviride. *Biocontrol Science and Technology*, 7: 345–356.
- Hafiz, H., Ahmad, ali shahid, Muhammed, irfan ul haq, Anwar, A., Umer, M., and Usmani, A. (2014). Efficacy of Entomopathogenic Fungi as Biological Control agent against insect pests of Gossypium hirsutum ., 4(5): 68–72.
- Hedgecock, S., Moore, D., Higgins, P. M. and Prior, C. (1995). Influence of Moisture Content on Temperature Tolerance and Storage of Metarhizium flavoviride Conidia in an Oil Formulation. *Biocontrol Science and Technology*, 5(3): 371–378. https://doi.org/10.1080/09583159550039828
- Hirose, E., Neves, P. M. O. J., Zequi, J. A. C., Martins, L. H., Peralta, C. H., & Moino, A. (2001). Effect of biofertilizers and neem oil on the entomopathogenic fungi beauveria bassiana (bals.) vuill. and metarhizium anisopliae (Metsch.) sorok. *Brazilian Archives of Biology and Technology*, 44(4): 419–423. https://doi.org/10.1590/S1516-89132001000400013
- Hong, T., Jenkins, N. and Ellis, R. (2000). The effects of duration of development and drying regime on the longevity of conidia of Metarhizium flavoviride. *Mycological Research*, 104: 662–665.
- Inglis, G., Johnson, D., and Goettel, M. (1996). Effect of bait substrate and formulation on infection of grasshopper nymphs by Beauveria bassiana. *Biocontrol Science and Technology*, 6: 35–50.
- Kooyman, C. and Godonou, I. (1997). Infection of Schistocerca gregaria (Orthoptera: Acrididae) hoppers by Metarhizium Xavoviride (Deuteromycotina: Hyphomycetes) conidia in an oil formulation applied under desert conditions. *Bulletin of Entomological Research*, 87: 105–107.
- Leland, J. E. and Behle, R. W. (2005). Coating *Beauveria bassiana* 1 The mention of firm names or trade products does not imply that they are endorsed or recommended by the US Department of Agriculture over other firms or similar products not mentioned. with lignin for protection from so. *Biocontrol Science* and Technology, 15(3): 309–320. https://doi.org/10.1080/09583150400016936
- Malsam, O., Kilian, M., Oerke, E.-C. and Dehne, H. (2002). Oils for Increased Efficacy of Metarhizium anisopliae to Control Whiteflies. *Biocontrol Science* and Technology, 12(3): 337–348. https://doi.org/10.1080/09583150220128121
- McClatchie, G. V., Moore, D., Bateman, R. P. and Prior, C. (1994). Effects of

temperature on the viability of the conidia of Metarhizium flavoviride in oil formulations. Mycological Research, 98(7): 749-756. https://doi.org/10.1016/ S0953-7562(09)81049-6

- Osborne, L. S. and Landa, Z. (1992). Biological Control of Whiteflies with Entomopathogenic Fungi. The Florida Entomologist, 75(4): 456. https://doi.org/10.2307/3496127
- Pas, R.K. Van Der, Ravensberg, W.J. and Cryer, E. (1998). Insect pathogenic fungi for environmentally- friendly pest control in the glasshouse. 'Investigating oil formulations'. Insect Pathogens and Insect Parasitic Nematodes (Smits, P.H., Ed.), IOBC WPRS Bulletin, 21: 129–132.
- Ramanujam, B., Poornesha, B., Dileep, R. C. and Japur, K. (2017). Field evaluation of entomofungal pathogens against cowpea aphid, Aphis craccivora Koch, and their effect on two coccinellid predators. International Journal of Pest Management, 63(1): 101-104. https://doi.org/10.1080/09670874.2016.1227881
- Takeda S Kinomura K Sakurai H. (1982). Effects of Ant-Attendance on the Honeydew Excretion and Larviposition of the Cowpea Aphid, Aphis craccivora Koch. Applied Entomology and Zoology, 17(1): 133–135.
- Tanada, Y., & Kaya, H. (1993). Insect pathology. San Diego: Academic Press.
- Tantawy, A. M. (1985). Studies on wheat aphids in Egypt: Germplasm evaluation and crop loss assessment. Archis, 4: 26-27.
- Wraight, S. P., Filotas, M. J. and Sanderson, J. P. (2016). Comparative efficacy of emulsifiable-oil, wettable- powder, and unformulated-powder preparations of Beauveria bassiana against the melon aphid Aphis gossypii. *Biocontrol Science* and Technology, 26(7): 894–914. https://doi.org/10.1080/09583157.2016.1157851

ARABIC SUMMARY

تأثير إضافة بعض الزيوت على فاعلية فطر البيوفاريا ضد مَن البقوليات

سامية منذر ابو زيد قسم بحوث أفات الخضر والنباتات الطبية و العطرية و الزينة – معهد بحوث وقاية النباتات – مركز البحوث الزراعية

إن فطر البيوفاريا شائع الاستخدام في مكافحة المن و لكنه يتاثر بأشعة الشمس و التي تؤثر في كفاءتة في خفض تعداد الأفه و لهذا فان هذه الدراسة المعملية تهدف الى زيادة فاعلية فطر البيوفاريا في خفض تعداد المن عن طريق اضافة بعض الزيوت البستانيه. في هذه الدراسة تم اضافة اربعة من الزيوت المختلفة الي فطر البيوفاريا و هي زيت الاورانج ، زيت معدني خفيف(ستار اويل)، زيت عباد الشمس و زيت الفول الصويا. و تم حساب نسبة الخفض في التعداد عن طريق معادلة أبوت بعد ٢، ٥، ٧ و ١٠ ايام من المعاملة و تشير هذة الدراسة الى ان اضافة الزيوت اعطت نسب معنوية في خفض تعداد المن بمعدل يصل الى ٦. ١ضعف مقارنة بالمستحضر المائي فقط وهذا التحسن يمكن ان يعزى الى الزيادة في قدرة التصاق الفطر بسطح الحشرة و ايضا عن طريق الَّتوزيع المتجانس لجراثيم الفطر على اسطح اوراق النباتات و الذي يساعد على أصابة اكبر عدد ممكن من افراد المن كما و جد ان اضافة الزيت يعمل كطبقة واقية للفطر ضد اشعة الشمس و العوامل الجوية الاخرى.

التوصية: تعتبر إضافة الزيوت (نباتيه-معدنيه خفيفه) من الطرق التكنولوجية الحديثة الواعدة لزيادة كفاءة فطر البيو فاريا ضد المن ويوصبي باضافة زيت الأور انج حيث انه اعطى تحسن مقبول في نسبة الموت.