

# EGYPTIAN ACADEMIC JOURNAL OF BIOLOGICAL SCIENCES ENTOMOLOGY




ISSN 1687-8809

WWW.EAJBS.EG.NET

Д

Vol. 18 No. 1 (2025)



Chlorella vulgaris, Spirulina platensis and Azolla caroliniana as Sustainable Protein Sources For Feeding Silkworm (Bombyx mori L.)

## Safaa I. A. Hassan

Plant Protection Department, Faculty of Agriculture, South Valley University, Qena, Egypt \*E-mail: <u>s.ismail@agr.svu.edu.eg</u>

ARTICLE INFO Article History Received:17/12/2024 Accepted:22/1/2025 Available:26/1/2025

Keywords: Silkworm, probiotics, Chlorella, Azolla, Cryptogams.

# ABSTRACT

Good nutrient additives for silkworms constitute a key part of the good quality and quantity of silk produced. By increasing silk output, sericulture can become more economically sustainable. This study delved into the potential of unconventional and sustainable protein sources such as Chlorella, Spirulina and Azolla as supplementary feed for mulberry silkworm. Our findings indicate that all additives positively influenced increased the efficiency of larvae and moth growth and productivity, improved the production of silk and other biological and economic characteristics of *Bombyx mori* L.. However, Chlorella proved to be the most effective, significantly boosting silk gland weight, shell weigh, raw silk and the amount of fibroin in the cocoons, which are very important economic factors in silk production. Supplementing mulberry leaves with sustainable protein sources such as algae or fern is the most promising techniques to increase the economic value of cocoons and improve the production of silk without much investment.

## **INTRODUCTION**

Sericulture is a sustainable initiative that contributes to the social, economic, and environmental aspects of sustainable development. Through mulberry cultivation and silkworm farming, often in rural communities, it provides a means of subsistence, then the silk filament manufactured into various textiles and clothing items. To achieve higher yields of superior quality silk and revitalize the silk industry, it is imperative to provide silkworms with optimal nutrition. This can be achieved through meticulous care of mulberry trees or by supplementing mulberry leaves with nutritional additives. Supplements have the potential to significantly improve larval growth, cocoon production, and consequently, the quality and quantity of the raw silk. In recent years, fortifying mulberry leaves with supplements and assessing their impact on metabolic activities, physiological processes, and silk production has become a promising approach that captivates researchers in the field of sericulture. (Ismail, et al., 2016; Borah and Boro, (2020); He et al., 2021; Mohanny et al., 2022; Udayan and Kumar 2022 and Shah et al., 2024). Algae are good sources of protein, fats, carbohydrates, phycobiliproteins, polysaccharides, fiber, chlorophyll, carotenoids, sterols, vitamins, and minerals. Raposo et al. (2013). Moreover, it can be used as a supplement for the nutrition of silkworm. Kumar et al. (2019). Spirulina (Spirulina platensis) is a bluegreen micro algae, which rich in protein, vitamins (especially B vitamins), minerals, and essential amino acids. Anvar and Nowruzi (2021). It contains 18 amino acids and vital vitamins such as tocopherol, biotin, thiamine, riboflavin, folic acid, niacin, pyrodozoic acid,

beta-carotene and vitamin B12. It has been associated with boosting immunity, improving digestion, and aiding weight management. Spirulina contains an adequate degree of protein, fat, and micronutrients to increase insect sustenance through direct utilization and indirect use in silkworm nourishment. Hassan (2020) and Raja and Muthukumar (2020). A specific dose of Spirulina contains a maximum amount of essential amino acids and vitamins, which determine the specificity of various metabolic activities in silkworms. Venkatesh et al. (2009) and Soliman (2021). Also, Kumar et al. (2019) reported that silkworms reared with an enhanced diet had greater proficiency in the transformation of ingested and processed food. Chlorella (Chlorella vulgaris) is a naturally single-celled green microalga that is known for its high protein content and abundance of vitamins, minerals, and chlorophyll. Furthermore, its considered a source of essential nutrients and has a very large percentage of essential and important amino acids, other nonessential acids, and many minerals, such as potassium, zinc, sulfur, calcium, magnesium and iron, in addition to proteins and many vitamins, such as vitamin E, vitamins A, B, and C. It is rich in vitamin B12 and chloroplasts and contains porphyrin, a substance that activates cellular metabolism. Thangaraj et al. (2022). Research suggests that Chlorella is rich in macro and micronutrients such as proteins, omega-3 fatty acids, polysaccharides, vitamins, and minerals, so Chlorella supplementation may help reduce oxidative stress, and It is believed to support detoxification, improve digestion, and enhance overall well-being, so chlorella is commonly used in dietary supplements and as a food ingredient. Coronado et al. (2023); Barghchi et al. (2023). Azolla (Azolla caroliniana) is a heterosporous aquatic fern that is a protein source and contains vitamins (B12, vitamin A and beta carotene), biopolymers, amino acids and minerals. Azolla is primarily used in agriculture as a green manure and biofertilizer Radhakrishnan et al. (2017). Many studies have shown the importance of Azolla supplementation on the economic traits of silkworms Airani et al. (2016); Moustafa (2024); Simon et al. (2024). In the view of the above-mentioned facts, this study was aimed to highlight the effects of nontraditional and sustainable protein sources such as Spirulina, Azolla and Chlorella on various silkworm characteristics, in order to assess their nutritional potential as supplementary feed for silkworms. This study is a valuable resource for farmers seeking to maximize profit when sustainable and unconventional protein is used in the rearing of silkworm and potentially leading to a more sustainable silk production process. Due to its promising potential, algae or fern meals could be a key factor for providing the nutritional requirements of silkworms and increasing the profitability of sericulture.

## MATERIALS AND METHODS

The experiment was carried out at the Laboratory of Sericulture, Plant Protection Department, Faculty of Agriculture, South Valley University, Qena, Egypt. During spring 2024.

## **A-Preparation of Treatments:**

- -Spirulina platensis was procured from the Department of Botany, Fac. Science, South Valley University, Qena, Egypt.
- -Chlorella vulgaris was procured from the Soil, Water and Environment Research Institute, Agriculture Research Centre. Giza, Egypt.

-Azolla caroliniana was procured from the farm of the Department of Agricultural Botany, Fac. Agriculture, South Valley University, Qena, Egypt.

#### **B-Rearing of Silkworms**

Local silkworm hybrids were obtained from the Sericulture Research Department, Plants Protection Institute, Agricultural Research Centre, Giza, Egypt. Then incubated at 24  $\pm$  1°C and 93  $\pm$  2% RH until hatching. Rearing was carried out under hygienic conditions, according to Krishnaswami (1978). Mulberry leaves of *M. alba* var. Kanva-2 were used. Fourth-instar larvae were divided into four experimental groups, including the control group, with each group consisting of 150 larvae. Three replications were performed for each of the treatments. The powders (algae or fern) which used for the treatments were dusted on clean fresh mulberry leaves via fine mesh at a ratio of 1:15 w/w (powder/leaf). Additionally, the meal was given to the larvae one time a day during the 4<sup>th</sup> and 5<sup>th</sup> instar larvae.

# **C-Experimental Design:**

Experimental rearing was carried out with uniformly sized larvae recruited from the stock that had been reared and acclimatized. These larvae were formed in triplicate and placed separately in the rearing trays. This rearing involved basic observations of the growth of larvae (final larval weight and silk gland weight), cocoon characteristics (cocoon, pupa and shell weights and Cocoon shell ratio %), moth fecundity (moth weight, ovary weight and number of laid eggs) and silk thread characteristics (thread weight, raw silk ratio and fibroin % and sericin %) of silkworms in response to the supplementation.

#### **Statistical Analysis:**

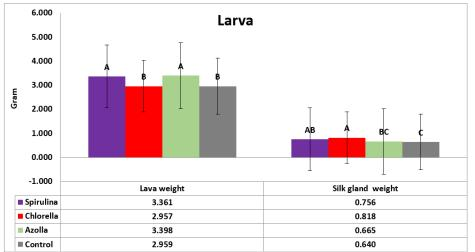
The obtained data were analysed via one-way analysis of variance (ANOVA) followed by Duncan's multiple range test via commercially available statistical SPSS software (SPSS Inc., 1999). The results are presented as the Means±SDs.  $P \le 0.01$  were regarded as statistically significant.

## **RESULTS AND DISCUSSION**

Our data indicate that dietary treatments involving the use of sustainable protein sources, such as Spirulina, Chlorella and Azolla influence the biological, economical and technological characteristics of silkworms as follows:

## Effects of Probiotics on Several Biological Characteristics of Silkworms:

The results revealed high significant differences in the 5<sup>th</sup> instar larval weights between the treatment groups and the control group, the results were further visualized in (Fig. 1). The highest final larval weight was found in the Azolla group (3.398 g), whereas the highest silk gland weight was recorded in the Chlorella group (9.818 g). All the treatments resulted in greater increases than the control, possibly because of some of the biochemical processes involved in protein synthesis. The quantity and quality of dietary protein have long been considered important in the growth of silkworms. Hassan *et al.* (2020).



**Fig. 1:** Effects of probiotics on larva characteristics of *Bombyx mori* L. (Means followed by the same letter (s), in each axis, are not significantly different at 0.05 level probability, by Duncan's multiple range test (DRMT)).

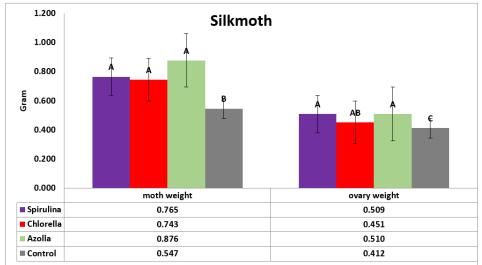
#### Safaa I. A. Hassan

Fecundity is the main factor in silkworm reproduction. We calculated the fertilization rate by counting and recording the number of laid eggs and weighting the ovaries and moths weights, which demonstrated the effects of these sustainable proteins on the fecundity of silkworms. There was no significant difference in the number of eggs laid between the experimental groups and the control group (Table 1) and illustrated at (Fig. 2). However, there was a significant difference in the moth and ovary weights between the experimental and control groups. The results revealed that Azolla regulates female fecundity by increasing moth weight, ovary weight and egg laying. This result indicates that mulberry leaves with Azolla have better outcomes in all stages of silkworm (larva and moth) development. The larval parameters were strongly influenced by the nutritive contents of mulberry leaves and the supplements. Compared with the control, mulberry leaves supplemented with Azolla presented greater larval weight and moth fecundity, possibly because Azolla is a rich source of protein (25-30%), essential amino acids (7-10%) and minerals (10-15%) Vijaykumar et al. (2016); Abdullah et al. (2024) and Kaur et al. (2024). Moreover, probiotics affect the physiology of digestion and various metabolic activities resulting in improvements in the growth and development of silkworm larvae as well as the maturation of silkmoths. Also, Simon et al. (2024). Feeding silkworms a diet rich in essential nutrients resulted in observable consequences for their development across different life stages. Borah and Boro (2020). Moustafa, (2024) informed that Azolla was the most effective treatment, positively impacting female fecundity and increasing the shell ratio in males. Additionally, it shortened the feeding period of the fifth larval stage, a crucial economic factor.

Treatments	Final larval weight (g)	Silk gland weight (g)	Moth weight (g)	Ovary weight(g)	No.eggs
Spirulina	3.361±.17a	0.756±.08ab	0.765±.15a	0.509±.05a	261.33±17.5a
Chlorella	2.957±.41b	0.818±.05a	0.743±.11a	0.451±.04ab	313.67±90.69a
Azolla	3.398±.13a	0.665±.04bc	0.876±.05a	0.51±.05a	361.67±78.69a
Control	2.959±.35b	0.64±.09c	$0.547 {\pm} .05b$	0.412±.01c	249.33±81.99a

Table 1: Effects of probiotics on some biological characteristics of *B. mori* 

(Values are the mean of the observations  $\pm$  standard deviation (SD). Means followed by the same letter (s), in each column, are not significantly different at 0.05 level probability, by Duncan's multiple range test (DRMT)).



**Fig. 2:** Effects of probiotics on moth characteristics of *Bombyx mori* L. (Means followed by the same letter (s), in each axis, are not significantly different at 0.05 level probability,

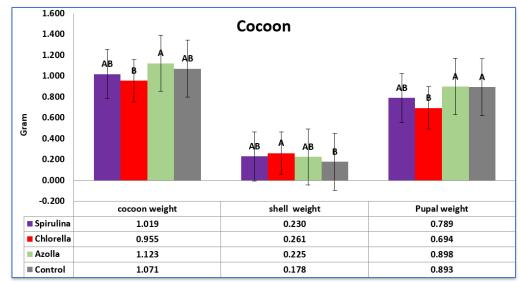
## Effects of Probiotics on Several Economic Characteristics of Silkworms:

The cocoon shell weight and cocoon shell rate can reflect cocoon quality and silk production in the sericulture industry. Therefore, after probiotic supplementation, we investigated cocoon production on day 7 after cocooning. Analysis of variance revealed highly significant differences ( $p \le 0.01$ ) between the treatment values with respect to pupal weight and the cocoon shell ratio as showed in (Table 2) and illustrated at (Fig. 3). Compared with the control treatment, Azolla treatment resulted in very greater increases in the single cocoon weight and pupal weight, and compared with the control treatment, the Chlorella treatment had a greater effect on the single shell weight and cocoon shell ratio.

Treatments	Fresh cocoon weight (g)	Pupal weight (g)	Cocoon shell weight (g)	Cocoon shell ratio %
Spirulina	1.019±.05 ab	0.789±.05 ab	0.23±.02 ab	22.658±1.95 ab
Chlorella	0.956±.05 b	0.694±.05 b	0.261±.04 a	27.338±4.54a
Azolla	1.123±.08 a	0.898±.08 a	0.225±.01 ab	20.068±.1.81bc
Control	1.071±.08 ab	0.893±.05 a	0.178±.02 b	16.569±.9c

Table 2: Effects of probiotics on some economical characteristics of B. mori

(Values are the mean of the observations  $\pm$  standard deviation (SD). Means followed by the same letter (s), in each column, are not significantly different at 0.05 level probability, by Duncan's multiple range test (DRMT)).



**Fig. 3: Effects of probiotics on cocoons characteristics of** *Bombyx mori* **L.** (Means followed by the same letter (s), in each axis, are not significantly different at 0.05 level probability, by Duncan's multiple range test (DRMT))

The cocoon weight, shell weight, shell ratio, and silk production ratio depend on the rearing conditions, quality, nutritive elements and quantity of mulberry leaves supplied during rearing, and a relatively high weight indicates the approximate quantity of raw silk output. Mulberry leaves constitute the sole food plant for the silkworm. The addition of mulberry leaves from proteinaceous sources can increase cocoon and shell weights and improve silk production. This is attributed to the assumption that the nutritive requirements of the larvae might have been fulfilled because of feed supplementation rather than unenriched mulberry leaves. (Raja and Kumar 2016 and Vijaykumar *et al.* 2016). In light of the above view, it is very clear that there is appreciable improvement in silk production. Additionally, various investigations have shown that Chlorella has high nutritional value and it's a safe source of protein for consumption and that dietary supplementation with Chlorella may increase growth; economic traits; silk gland ratio; and the biochemical protein, carbohydrate and lipid contents of the silk gland, heamolymph, fat body and muscles. (Selin and Raja 2021; Mirzayeva and Nurlimuratova, 2023 and Panaite *et al.* 2023).

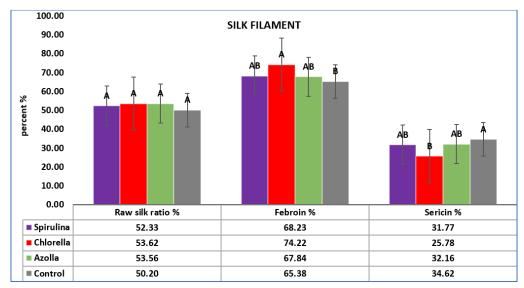
## Effects of Probiotics on Several Technological Characteristics of Silkworms:

In the present study, the results revealed that the feeding efficiency of Azolla had a more pronounced effect on increasing thread weight than Chlorella or Spirulina supplemented diets. The weights of threads in all experimental groups were greater than those in the control group. The results are illustrated in (Table 3 and Fig. 4).

Treatments	Thread weight (g)	Raw silk ratio %	Fibroin %	Sericin %
Spirulina	0.215±.02 a	52.33±.89 a	68.23±5.32 ab	31.77±5.32 ab
Chlorella	0.207±.01 a	53.62±2.91 a	74.22±2.11 a	25.78±2.11 b
Azolla	0.229±±.01 a	53.56±2.89 a	67.84±4.52 ab	32.16±4.52 ab
Control	0.205±±.01 a	50.2±1.33 a	65.38±2.21 b	34.62±2.21 a

Table 3: Effects of probiotics on some technological characteristics of B. mori

(Values are the mean of the observations  $\pm$  standard deviation (SD). Means followed by the same letter (s), in each column, are not significantly different at 0.05 level probability, by Duncan's multiple range test (DRMT)).



**Fig. 4:** Effects of probiotics on silk filament characteristics of *Bombyx mori* L. (Means followed by the same letter (s), in each axis, are not significantly different at 0.05 level probability, by Duncan's multiple range test (DRMT)).

The highest percentage increase in raw silk was observed in the Chlorella treatment group (50.2%). The amount of fibroin was highest in the Chlorella group (74.22%), followed by Spirulina (68.23%) and Azolla (67.84%), compared to the control group (65.38%). In contrast, the control group showed the highest increase in sericin content (34.62%). Overall, all probiotics had positive impacts on all technological characteristics. The present study is aligning with findings of Raja and Kumar (2016), who demonstrated that silkworm diets supplemented with extracts of Chlorella and Scenedesmus algae can improve growth and economic traits. In their study, the economic traits of silkworms, such as cocoon weight, pupal weight, shell weight, shell ratio, filament length, fibroin content, and denier, were enhanced by algal supplementation. These results suggest that algal supplementation can be a beneficial practice for farmers to increase both the quality and quantity of silk yield. Also,

Murugan *et al.* (1998) noticed a strong correlation between the growth and silk production of silkworms treated with plant extracts. They attributed the growth-promoting effect of the plant extracts to the stimulation of biochemical processes leading to protein synthesis.

The effect of Azolla was consistent across most characteristics, except for silk gland weight, shell weight, cocoon-shell ratio, raw silk percentage, and fibroin percentage, where the Chlorella group showed superior performance. Therefore, Chlorella treatment had a strong impact on cocoon characteristics, which is reflected in the quality and quantity of raw silk output. The results of the present study indicate that, compared to Azolla and Spirulina, Chlorella treatment significantly increased silk production. The beneficial effects of Chlorella may be attributed to the synergistic interactions of its various nutrients and antioxidants. The results of the present study are consistent with those of Mirzayeva and Nurlimuratova (2023), who reported that water-soluble proteins and vitamins (B2, B6, and C) in Chlorella microalgae can enhance silkworm growth, disease resistance, and productivity. Larval diet is considered one of the primary factors determining the abundance of immune cells, as demonstrated by Gogoi et al. (2022). Therefore, the results of this study recommend adding Chlorella as a feed supplement to silkworms to effectively increase silk gland weight, shell weight, raw silk percentage, and fibroin content. In general, the addition of these sustainable protein sources, rich in essential amino acids and vitamins, can enhance various metabolic activities in silkworms and increase silk production.

## Conclusion

35

The present study investigated the impact of sustainable protein sources such as Chlorella, Spirulina and Azolla on various characteristics of *B. mori*. Although Azolla was the most effective treatment overall, Chlorella was the most recommended treatment due to its positive impact on several key parameters. These parameters, including silk gland weight, shell weight, cocoon-shell ratio, raw silk percentage, and fibroin content, are crucial for silk quality and quantity. The results revealed that increasing the nutrient quality of mulberry leaves through the addition of sustainable supplements such as algae and ferns enhanced larval and moth productivity, improved silk production, and may have a positive impact on the entire sericulture industry.

#### Declarations

Ethical Approval: Ethical Approval is not applicable.

Competing interests: The authors declare no conflict of interest.

Funding: No funding was received.

**Availability of Data and Materials:** All datasets analysed and described during the present study are available from the corresponding author upon reasonable request. **Acknowledgements:** Not applicable.

#### REFERENCES

- Abdullah, M. A., Soliman, I. A., Mousa, M. S. and Mahmoud, M. A. (2024). Impact of *Azolla pinnata* as a Sustainable Feed Supplement on Nutrient Digestibility, Blood Parameters, and Growth Performance in Buffalo Calves. *Assiut Journal of Agricultural Sciences*, 55(2), 29-40.
- Airani, V., Patil, G. and Beeraganni, K. M. (2016). Effective Concentration of Azolla Supplementation to grown up silkworms. *Advances in Life Sciences*, 5(10). ISSN 2278-3849, 4029-4038.
- Anvar, A. A. and Nowruzi, B. (2021). Bioactive properties of spirulina: A review. *Microbial bioactives*, 4, 134-142. 10.25163/microbbioacts. 412117 B0719110521
- Barghchi, H., Dehnavi, Z., Nattagh-Eshtivani, E., Alwaily, E. R., Almulla, A. F., Kareem, A. K. and Pahlavani, N. (2023). The effects of *Chlorella vulgaris* on cardiovascular

risk factors: a comprehensive review on putative molecular mechanisms. *Biomedicine and Pharmacotherapy*, 162, 114624. https://doi.org/ 10.1016/j.biopha.2023.114624

- Borah, S. D. and Boro, P. (2020). A review of nutrition and its impact on silkworm. *Journal* of Entomology and Zoology Studies, 8(3), 1921-1925.
- Coronado, R. J. A., Salazar-Torres, J. A., Juárez-Campos, B. and Gonzalez-Hernandez, J. C. (2020). *Chlorella vulgaris*, a microalga important to be used in Biotechnology: a review. *Food Science and Technology*, 42, e37320. https://doi.org/10. 1590/ fst.37320
- Gogoi, R., K. Kalita, D. Dey, and Ahmed. R. (2022). Haemocytes and their total count in 5<sup>th</sup> instar larvae of Eri silkworm, *Samia Cynthia ricini* Boisduval (Lepidoptera: Saturniidae) reared on two host plants (castor and tapioca). *International Journal of Entomology Research*,7(11):1–6.
- Hassan, E. M. (2020). Comparative Study on Effects of some High Protein Content Nutritional Additives on some Hybrids of Mulberry Silkworm, *Bombyx mori* L. *Journal of Plant Protection and Pathology, Mansoura Univ.*, Vol 11 (8):403-410, DOI: 10.21608/jppp.2020.114587.
- Hassan, S.I.; Rateb, S.H.; Mohanna, K. and Hussein, M.H. (2020): Efficiency of some plants powder mix as a dietary supplement for silkworm (*Bombyx mori* L.). SVU-*International Journal of Agricultural Science*, V. 2(2): 378-383. DOI: 10.21608/ svuijas.2020.41808.1034
- He, Z., Fang, Y., Li, D. C., Chen, D. S. and Wu, F. (2021). Effect of lactic acid supplementation on the growth and reproduction of *Bombyx mori* (Lepidoptera: Bombycidae). *Journal of Insect Science*, 21(2), 7. https://doi.org/10. 1093/ jisesa/ieab018
- Ismail, S., Rateb, S.H.; Mohanna, K. and Hussein, M.H. (2016). Using of some plant extracts and honeybee products for feeding of imported and local hybrids of mulberry silkworm (*Bombyx mori* L.). *Journal of Plant Protection and Pathology, Mansoura Univ.*, Vol.7(2): 137 – 142. DOI: 10.21608/jppp.2016.50093
- Krishnaswami, S., 1978. New technology of silkworm rearing. Bulletine. No.2 Central Silk Board, India, :1-23.
- Kaur, A., Singh, A., Kaur, H., Gupta, A., Surasani, V. K. R. and Dhaliwal, S. S. (2024). Influence of different processing conditions on nutritional, phytochemical, and physical properties of aquatic fern (*Azolla pinnata*): a sustainable nutrient-rich human food. ACS Food Science and Technology, 4(2), 344-354.
- Kumar, A., Verma, D., Kumar, A., Kumar, N., and Ramamurthy, D. (2019). Influence of Spirulina on food consumption and efficiency of *Bombyx mori* L. Bivoltive Hybrid race (CSR2 X CSR4). *International Journal of Research and Analytical Reviews* (*IJRAR*), 6(1), 722-740. www.ijrar.org (E-ISSN 2348-1269, P- ISSN 2349-5138)
- Mirzayeva, Y. Y. and Nurlimuratova, J. G. (2023). Application of microalgae to increase the nutrition of mulberry leaf during the feeding process of mulberry silkworm. *European Journal of Agricultural and Rural Education (EJARE)*, 4(04). Available Online at: https://www.scholarzest.com
- Mohanny, K.M., Abdelkarim, S. I.A.H. and Mohamed, G.S. (2022). Effect of Pollen a beehive product on some physiological, biochemical and economical characteristics of silkworm, *Bombyx mori* L., SVU-*International Journal of Agricultural Sciences*, 4(4), 79-89. 10.21608/SVUIJAS.2022.179126.1249
- Moustafa, M. N. (2024). Impact of Adding some Algal Probiotics (Spirulina Plantalis and Azolla Pinnata) as Food Supplements to Silkworm, Bombyx mori L. for

#### C. vulgaris, S. platensis and A. caroliniana as Sustainable Protein Sources for Feeding Silkworm

37

Strengthening the Sericulture Industry. *Egyptian Academic Journal of Biological Sciences*. A, Entomology, 17(2), 13-24. 10.21608/EAJBSA.2024.352745

- Murugan, K., Jayabalan, D., Senthilkumar, N., Senthil Nathan, S. and Sivaprakasam, N. (1998). Growth promoting effect of plant products on silkworm. *Journal of Scientific & Industrial Research*, Vol. 57, No. 10/11, 740-745 ref. 22
- Panaite, D.T., Cornescu G. M., Predescu, N.C., Cismileanu, A., Turcu, R.P., Saracila, M. and Soica, C. (2023). Microalgae (*Chlorella vulgaris* and *Spirulina platensis*) as a Protein Alternative and Their Effects on Productive Performances, Blood Parameters, Protein Digestibility, and Nutritional Value of Laying Hens' Egg. *Applied Sciences*, 13(18), 1045110451. https://doi.org/10.3390/app131810451
- Radhakrishnan, S., Bhavan, P. S., Seenivasan, C. and Muralisankar, T. (2017). Nutritional profile of *Spirulina platensis*, *Chlorella vulgaris* and *Azolla pinnata* to novel protein source for aquaculture feed formulation. *Austin Journal of Aquaculture and Marine Biology*, 2(1), 1-8.
- Raja, V. K. S. and Kumar, S. A. (2016). Influence of Chlorella and Scenedesmus algal extracts on the economic traits of silkworm, *Bombyx mori* L. *International Journal* of Advanced Research (IJAR), 4, 1521-1525. DOI: 10. 21474/ IJAR01/ 1649
- Raja, V. K. and Muthukumar, S. A. (2020). Administration of blue green algae Spirulina meneghiniana on the Morus alba leaves to enhanced growth rate and economic traits of silkworm. Journal of Entomological Research, 44(1), 165-170.
- Raposo, M.F.J., Morais, R.M.S.C. and Morais, A.M.M.B. (2013). Bioactivity and applications of sulphated polysaccharides from marine microalgae. *Marine Drugs*. 11(1): 233-252. https://doi.org/10.3390/md11010233
- Selin, C. D. and Raja, V. S. (2021). Green micro algal impacts of *Bombyx mori* l. growth regulations, biochemical activities and economic traits. *Purva Mimaansa:* 12, Issue September, ISSN: 0976-0237.
- Shah, R. K., Buragohain, N., Sonowal, P. and Shah, R. K. (2024). Growth and economic traits of silkworm, *Bombyx mori* under the influence of flour supplementation. *Proceedings of the Indian National Science Academy*, 1-6. https://doi.org/10.1007/s43538-024-00266-1
- Simon, S., Ravikiran, K. M., FB, A. N. and Gowrishankar, B. S. (2024). A study on economical parameter of silkworm, *Bombyx mori* (1.) supplemented with Azolla. *International Journal of Research Culture Society*,8(1):164-168. DOIs:10.2017/ IJRCS/202401030
- Soliman, A. M. (2021). The impact of fortification of mulberry leaves with the yeast Saccharomyces cerevisiae and the blue green algae Spirulina platensis on some quantitative parameters of silkworm Bombyx mori (L.). Journal of Plant Protection and Pathology, 12(1), 55-59. 10.21608/jppp.2021.58388.1011
- SPSS. (1999): SPSS base 9.0 user's guide. SPSS, Chicago, IL.
- Thangaraj, M., Saravana, B. P., Thanasekaran, J., Joen-Rong, S., Manubolu, M. and Pathakoti, K. (2022). Phytochemicals of algae, Arthospira platensis (spirulina) Chlorella vulgaris (chlorella) and Azolla pinnata (azolla). GSC Biological and Pharmaceutical Sciences, 19(2), 023-043. https://doi.org/10.30574/gscbps. 2022. 19.2.0167
- Udayan, A. and Kumar, C. S. (2022). Does feeding of silkworm *Bombyx mori* on supplementing vitamin C under thermal stress affect its performance? *International Journal of Tropical Insect Science*, 42(6), 3771-3775. https://doi.org/10.1007/ s42690-022-00901-8

- Denktash, K. R., Kumar, D., Kumar, A. and Dhami, S. S. (2009). Effect of blue green micro algae (Spirulina) on cocoon quantitative parameters of silkworm (*Bombyx mori* L.). ARPN Journal of Agricultural and Biological Science, 4, 50-53.
- Vijaykumar, A., Patil, G. M. and Kavita M. B. (2016). Effective concentration of Azolla supplementation to grown up silkworms. *Advances in Life Sciences*; 5(10):4029-4038.